An Experimental Investigation on Effect of Fly Ash on Upv of Fly Ash Blended Concrete with Age

R Rajesh Kumar¹, D Siva Kumar²

¹Assistant Professor, Department of Civil Engineering, SIETK, Puttur. ² PG Student, Department of Civil Engineering, SIETK, Puttur. Corresponding Author: R Rajesh Kumar

Abstract: Use of industrial by-products such as Fly Ash (FA) as one of the raw materials used in Normal Strength Concrete is appropriate to deal with the sustainability of concrete and industrial growth. The present experimental investigation assesses the potential of FA in normal strength concrete for Industrial applications. The fine aggregate used in the investigation was natural river sand. The Ultrasonic Pulse Velocities (UPV) was determined at various ages varying from 1 day to 90 days of curing. The Fly Ash is used as partial replacement of Cement at the range varying from 10% to 35% by volume. The ultrasonic pulse velocities of Fly Ash based Normal Strength Concrete was lower for all mixtures at 1 day when compared to control mix concrete. However as the age of concrete increases the ultrasonic pulse velocities were appreciably improved for all the mixes. Empirical relationships between strength, UPV and Dynamic Elastic Modulus were proposed.

Keywords: Fly Ash, Compressive Strength, Ultra sonic Pulse Velocity and Dynamic Elastic Modulus

D = 60 1 1 1 2 00 00 0010

Date of Submission: 29-03-2019 Date of acceptance: 09-04-2019

I. Introduction

1.1 Preamble

Various industries produce numerous solid waste materials. The disposal of these solid waste materials is an environment hazard for the surrounding living beings. Now a day's increasing environmental concerns and sustainable issues, the utilization of solid waste materials is the need of the hour. The productive use of solid waste materials is the best way to alleviate the problems associated with their disposal. The construction industry has enormous potential for the use of solid waste materials as construction material. Based upon their properties, the solid waste materials can either be used as supplementary cementitious materials or as replacement of fine/coarse aggregate in concrete or mortars. Based on the research reports some solid waste materials such as fly ash, silica fume, grounded blast furnace slag etc. have been put in use in manufacturing of either cement or concrete.

1.2 Fly Ash

Fly ash is finely divided waste by product obtained from the combustion of pulverized coal in suspension fired furnaces of thermal power plants. It is collected by electrical or mechanical precipitators including cyclone precipitators or bag houses. It is generally finer than cement and consists of mostly spherical glassy particles of complex chemical as well as mineralogical composition.

During the combustion of coal, the products formed are fly ash, bottom ash and gases and/or vapours. Fly Ash is the fine part of the ash which is entrained in the flue gases, whereas the bottom ash is the residue consisting of coarser discrete or fused particles heavy enough to drop out of the combustion zone (furnace chamber) onto the bottom of the furnace. See Fig.1.1 the vapour and gases form the volatilized fraction of the carbonaceous material which are partly discharged into the atmosphere and partly condense onto the surface of the fly ash particles. Pollution control devices such as scrubbers using limestone slurry or powder are employed to capture the SO, content of the flue gases before being released into the atmosphere, particularly when high sulfur coals are burned. It may be pointed that depending on the type of precipitator used the majority of incombustible mineral present in coal, about 85 to 99.9 percent is retrieved in the form of fly and bottom ash while the remainder is discharged into the atmosphere. Fly ash makes up 75 to 85 percent of the total ash and the remaining is bottom ash or boiler slag.

II. Literature Review

The River sand obtained from river beds has been used primarily as fine aggregate in the concrete production. In the recent past, there has been enormous increase in the usage of mineral admixtures in concrete such as Fly ash and Ground Granulated Blast Furnace Slag (GGBS) and it has become one of the ingredients of

concrete [1-12]. The American Concrete Institute (ACI) defines roller compacted concrete (RCC) as the concrete compacted by roller compaction [24], RCC is a stiff and extremely dry concrete and has a consistency as that of wet granular material or wet moist soil. The use of RCC as paving material was developed from the use of soil cement as base material. The first use of RCC pavement was in the construction of Runway at Yakima, WA in 1942[25]. The main advantage of RCC over conventional concrete pavement is the speed in construction and cost savings. RCC needs no formwork, dowels and no finishing [26]. Concrete Pavements addition of active mineral admixtures like fly ash has great scientific significance. Fly Ash (FA) consists of SiO2 and Al2O3, and has high potential activity. The main useful and significant effects of FA can be of three folds: Morphologic effect, pozzolanic effect, and Micro aggregate effect. [49]. Research in India regarding the utilization of Fly ash has shown that the quality of fly ash produced at National thermal power Corporation (NTPC) plants is extremely good with respect to fineness, low un-burnt carbon, high pozzolanic activity and conforms to the requirements of IS: 3812 - 2003-Pulverized Fuel Ash for use as Pozzolana in cement, cement mortar and concrete. The fly ash generated at NTPC stations is ideal for use in the manufacture of concrete [50] Assessing the quality of concrete used for paving applications has become essential for control operations during and after construction. Concrete pavement is gaining importance due to numerous advantageous. Fly Ash has become an essential mineral admixture for producing good pavement quality concrete and the same can be used in the design and construction of low volume rural roads. Ultrasonic Pulse Velocity (UPV) is a nondestructive method of testing of concrete quality, homogeneity and compressive strength of existing structures. This method is also a useful tool in evaluating dynamic modulus of elasticity of concrete [14, 15]. The Dynamic modulus of Elasticity (Ed) is an essential and important factor when assessing the quality and performance of structural concrete [42, 43]. The UPV is a useful parameter for estimation of static modulus of elasticity, dynamic modulus of elasticity, static Poisson's ration and dynamic Poisson's ratio [16], Yıldırım, H., & Sengul, O [4] conducted experimental investigation on the modulus of elasticity of concrete. A total of 60 mixtures are prepared, in which the effects of water/cement ratio, maximum size of the aggregate, aggregate type, and fly ash content are investigated. Modulus of elasticity of the concretes was obtained besides compressive strength and ultrasound pulse velocities of the concrete. A model is also proposed to predict the dynamic modulus of concrete. The predicted model has close association with experimental test results. Wen, S.Y., & Li, X.B (2015) [17] conducted experimental study on Young's Modulus of concrete through P-Wave velocity measurements. Two empirical equations for obtaining static Young's Modulus and Dynamic Young' Modulus when dynamic Poisson ratio varies around 0.20. Qasrawi, H. Y.(2000) [18] proposed an empirical equation between UPV and Cube Compressive strength of Concrete and its R2 value was found to be 0.9562. Subramanian Kolluru, S.V., et al (2000) [19] was proposed a technique for evaluating the elastic material constants of a concrete specimen using longitudinal resonance frequencies using Rayleigh- Ritz method. A simple, accurate and more reliable method is developed for determining dynamic elastic constants of concrete. Yaman, I.O., et al. (2001) [20] investigated the use of indirect UPVs in Concrete slabs and found similarity between direct and indirect UPVs. A significant conclusion is drawn that the indirect UPV is statistically similar to direct UPV. Choudhari, N.K., et al (2002) [21] proposed a methodology to determine the elastic modulus of concrete by Ultrasonic method. M.Conrad et al (2003) [22] investigated stress-strain behaviour and modulus of elasticity of concrete from the ages of 6 hours to 365 days. The Young's Modulus for the early ages and aged low cementitious RCC can be an exponential type function. Washer, G., et al (2004) [23] conducted extensive research on Ultrasonic testing of Reactive powder concrete. Demirboga, R., et al(2004) [34] found a relationship between ultrasonic velocity and compressive strength of concrete using different mineral admixtures such as Fly ash(high volume), Blast Furnace Slag and combination of FA in replacement of Portland Cement. Compressive strength, UPV values are determined at 3,7,28 and 90 days curing period. An exponential relationship between compressive strength and UPV was reported. Atici, U.(2011) [35] estimated the compressive strength of concrete containing various amounts of blast furnace slag and fly ash through non-destructive tests like rebound hammer and ultrasonic pulse velocity tests at different curing ages of 1, 3,7,28, and 90 days. Two different methods like artificial neural network and multivariable regression analysis adopted for estimation of concrete strength and concluded that the application of an artificial neural network had more potential in predicting the compressive strength of concrete than multivariable regression analysis. Trtnik, G., et al (2009) [36] proposed a numerical model for predicting the compressive strength of concrete based on Ultrasonic Pulse Velocity and some concrete mix characteristics. Panzera, T. H., et al. (2011) [37] published a paper on Ultrasonic pulse velocity evaluation of cementitious materials and emphasized the significance of UPV as an important non-destructive technique and provides reliable results on the basis of rapid measurements. Turgut, P. (2004) proposed a relationship between concrete strength and UPV. Hannachi, S., et al.(2012) [39] studied the use of UPV and Rebound Hammer tests on the compressive strength of concrete and proposed three equations for rebound hammer, UPV and combined methods for predicting the compressive strength of concrete. From the above literature survey it is observed that, many researchers studied the relationship between compressive strength in relation with UPV, but the relationships between UPV and the Elastic and Mechanical properties of Fly Ash Concrete pavement mixes

have not been investigated. Also the use of Manufactured sand on the strength and elastic modulus of Fly ash Roller compacted Concrete Pavement has not yet been investigated. Hence an experimental investigation has been planned to predict the quality and behaviour of RCC made with Fly Ash intended for lean concrete bases and cement concrete surface courses and similar applications. This research work was focused on the relationship between Elastic properties, Compressive strength properties and UPV.1.1

III. Experimental Programme

3.1 Materials

Constituent materials used to make concrete can have a significant influence on the properties of the concrete. The following sections discuss constituent materials used for manufacturing of both conventional concrete (CC) and Fly Ash (FA) based concrete with different replacement levels of Fly Ash i.e. 10% (F 10), 15% (F 15), 20% (F 20), 25% (F 25), 30% (F 30) and 35% (F 35). Chemical and physical properties of the constituent materials are presented in this section.

3.1.1 Cement

Ordinary Portland Cement 53 grade was used corresponding to IS 12269 (1987). The chemical and physical properties of the cement as obtained by the manufacturer are presented in the Table 3.1 and 3.2 respectively.

Table: 3.1 Chemical Composition of Ordinary Portland cement

Oxide	Common Name	Approx. Amount (%)
CaO	Lime	60 – 67
SiO ₂	Silica	17-25
Al ₂ O ₃	Alumina	3-8
Fe ₂ O ₃	Iron Oxide	0.5 - 6
MgO	Magnesia	0.1 - 4
Na ₂ O	Soda	0.2 – 1.3
K ₂ O	Potassa	0.2 – 1.3
SO ₃	Sulphuric Anhydride	1-3

Table 3.2 Physical Properties of Ordinary Portland Cement

Physical properties	Test result
Specific gravity	3.06
Fineness (m ² /Kg)	311.5
Normal consistency	30%
Initial setting time (min)	90
Final setting time (min)	220
Soundness Lechatelier Expansion (mm) Autoclave Expansion (%)	0.8 0.01

3.1.2 Fine Aggregate

The sand used for the experimental programmed was locally procured (Indian Standard Specifications IS: 383-1970). The sand was first sieved through 4.75 mm sieve to remove any particles greater than 4.75 mm and then was washed to remove the dust. The aggregates were sieved through a set of sieves of 4.75 mm, 2.36 mm, 1.18 mm, 0.6 mm, 0.3 mm, 0.150 mm, 0.75 mm and pan to obtain sieve analysis.

Natural river sand was used as fine aggregate. The bulk specific gravity in oven dry condition and water absorption of the sand as per IS 2386 (Part III) 1963 were 2.62 and 1% respectively. The gradation of the sand was determined by sieve analysis as per IS: 383-1970. Fineness modulus of sand was 2.69.

Table: 3.3 Sieve Analysis of Fine Aggregate

	Cumulative Percent Passing				
Sieve No.	Fine Aggregate	Requirements as per IS 383 – 1970 (ZONE II)			
10 mm	100	100			
4.75 mm	98.8	90 – 100			
2.36 mm	96.8	75 – 100			
1.18 mm	70.8	55 – 90			
0.600 mm	48.2	35 – 59			
0.300 mm	14.4	8 – 30			
0.150 mm	2.0	0 - 10			

3.1.3 Coarse Aggregate

Crushed granite stones of size 20 mm used as coarse aggregate. The bulk specific gravity in oven dry condition and water absorption of the coarse aggregate 20 mm per IS 2386 (Part III, 1963) are 2.6 and 0.3% respectively. The bulk density, impact strength and crushing strength values of 20 mm aggregate are 1580 kg/m3, 17.9% and 22.8% respectively.

Table 3.4 Sieve analysis of 20 mm coarse aggregate

Sieve size	Cumulative p	Cumulative percent passing				
Sieve size	20 mm					
20 mm	100	20 mm				
16 mm	56.17	16 mm				
12.5 mm	22.32	12.5 mm				
10 mm	5.29	10 mm				
4.75 mm	0	4.75 mm				

3.1.4 Water

Generally, water that is suitable for drinking is satisfactory for use in concrete. When it is suspected that water may contain sewage, mine water, or wastes from industrial plants or canneries, it should not be used in concrete unless tests indicate that it is satisfactory. Water from such sources should be avoided.

3.1.5 Fly Ash

Fly ash is a by-product produced from the combustion of coal in an electrical generation station. According to design and control of concrete mixtures. Fly ash is a natural pozzolana, which means that it is a siliceous or siliceous-and-aluminous material which chemically reacts with calcium hydroxide (CH) to form composites having cementitious properties.

The physical and chemical properties of fly ash shown in Table 3.5

Table 3.5 Physical and Chemical Properties of Fly Ash

Physical Prop	Physical Properties					
S. No	Property	Value				
1	Specific Gravity	2.2				
Chemical Pro	perties					
1	Silica (Si O2)	57.00				
2	Alumina (Al2 O3)	23.00				
3	Ferric oxide (Fe2 O3)	8.32				
4	Sulfur trioxide(So ₃)	5.00				
5	Moisture content	3.00				
6	Titanium Oxide(Tio ₂)	0.23				
7	Loss on ignition	3.55				

3.2 Test Methods

This section describes the test methods that are used for testing the hardened properties of concrete

3.2.1 Compressive Strength Test

Compressive strength test was conducted on the cubical specimens for all the mixes at different curing periods as per IS 516 (1991). Three cubical specimens of size 150 mm x 150 mm were cast and tested for each age and each mix. The compressive strength (f'c) of the specimen was calculated by dividing the maximum load applied to the specimen by the cross-sectional area of the specimen.



Fig.3.1 compressive strength of cubes

3.2.2 Pulse Velocity

The test involves determination of pulse velocity through concrete as per procedure give in ASTM C 597-02. Battery operated Portable Ultrasonic Non-destructive Digital Indicating Tester was used to measure the pulse velocity through concrete. Pulses of longitudinal stress waves are generated by an electro acoustical transducer held in contact with one face of concrete and are received by another transducer held in contact with other face of concrete specimen. The time (T) taken by pulse to pass through specimen of length (L) is known as transit time. The pulse velocity (V) is calculated by dividing the length of specimen (L) by transit time (T). Average value of three specimens was considered as the pulse velocity of concrete mix. The apparatus set for the test is shown in Fig 3.4 and values of pulse velocity for grading concrete as per BIS 13311-92 (Part-I) are given in Table 3.6.

Table 3.6 Concrete quality grading as per BIS 13311-92 (Part-I)

Pulse velocity (m/s)	Concrete quality grading
Above 4500	Excellent
3500 – 4500	Good
3000 - 3500	Medium
Less than 3000	Doubtful



Fig.3.2 Ultrasonic Pulse Velocity test of cubes

3.3 Mix Design Of M 30 Grade Conventional Concrete

The following Table is shows the Mix design of M 30 grade concrete with different replacement levels of Fly ash as per BIS 10262 - 2019

Table 3.7 Mix Proportions of CC or F 0, F 10, F 15, F 20, F 25, F 30 and F 35

Mix Type	Cement Kg/m3	Fly Ash Kg/m3	Water 1/m3	20mm kg/m3	Sand kg/m3
F0	427	0	202	1133	606
F 10	384.3	29.23	202	1133	606
F 15	362.9	44.73	202	1133	606
F 20	341.6	59.64	202	1133	606
F 25	320.3	74.56	202	1133	606
F 30	298.9	89.47	202	1133	606
F 35	277.5	104.4	202	1133	606

IV. Results And Discussion

4.1 Introduction:

In this Chapter, the test results are presented and discussed. The test results cover the performance of Conventional Concrete (M 30) (CC or F0) and Fly Ash blended Concrete (F10, F15, F20, F25, F30 & F35) at different curing periods (1, 3, 7, 14, 28 & 90 days). The hardened properties of CC and FC viz. compressive strength, ultrasonic pulse velocity (UPV) and dynamic modulus of elasticity were determined at different curing periods. Empirical relationships between compressive strength, ultrasonic pulse velocity and dynamic modulus of elasticity were proposed.

4.2 Compressive Strength:

`Table 4.1 shows the compressive strength values of concrete with partial replacement of Fly Ash. Compressive strength of Fly Ash blended concrete specimens was measured at 1, 3, 7, 14, 28 and 90 days of curing as per IS 516.

4.3 Ultrasonic Pulse Velocity Test:

Table 4.2 shows the ultrasonic pulse velocity values of concrete with partial replacement of Fly Ash. Ultrasonic pulse velocity of Fly Ash blended concrete specimens was measured at 1, 3, 7, 14, 28 and 90 days of curing as per IS 13311 (Part 1).

4.3.1 Effect Of Fly Ash On Upv Of Fly Ash Blended Concrete With Age:

The experimental progression of UPV of control mix and fly ash based concrete with the age was shown in Fig 4.1 and Table 4.2 (a, b & c) for fly ash mixes from F0 to F35. The ultrasonic pulse velocity of fly ash mixes increases with increase in curing age. Also the UPV of fly ash blended mixes was found to be higher than the control mix (F0) for all replacements up to 35% at all ages. The increase in UPV from 1 day to 3 days is at slower rate, but beyond 3 days to 90 days the UPV increases rapidly. This is due to the pozzolanic reactions of fly ash are slow at initial age and faster at later ages.

Table 4.1 Compressive strength of concrete

Mix	Compressive	Compressive Strength of Concrete (MPa)						
MIX	1 day	3 days	7 days	14 days	28 days	90 days		
F 0	10.02	20.54	24.44	31.93	37.79	45.2		
F 10	8.67	16.61	31.52	39.44	44.61	48.37		
F 15	7.76	16.12	33.11	41.23	46.02	49.66		
F 20	7.33	14.60	34.58	44.37	46.86	50.87		
F 25	6.00	13.98	36.76	47.91	48.12	51.91		
F 30	6.31	13.46	35.23	44.44	45.41	50.11		
F 35	5.63	12.90	35.06	41.33	43.32	49.34		

Table 4.2.a. Ultrasonic Pulse Velocity of concrete (1 day & 3 days)

	Ultrasonic	Ultrasonic Pulse Velocity (km/Sec)							
Mix	1 day				3 days				
	F1	F2	F3	Avg	F1	F2	F3	Avg	
F 0	3.93	4.01	4.12	4.02	4.22	4.39	4.42	4.34	
F 10	4.16	4.28	4.31	4.25	4.28	4.47	4.49	4.41	
F 15	4.17	4.48	4.58	4.41	4.32	4.55	4.58	4.48	
F 20	3.92	4.4	4.31	4.21	4.41	4.57	4.59	4.52	
F 25	3.72	4.2	4.14	4.02	4.47	4.66	4.71	4.61	
F 30	4.17	4.29	4.35	4.27	4.43	4.59	4.61	4.54	
F 35	3.69	4.22	4.12	4.01	4.29	4.46	4.49	4.41	

Table 4.2.b. Ultrasonic Pulse Velocity of concrete (7 days & 14 days)

	Ultrasonic Pulse Velocity (km/Sec)								
Mix	7 days		14 days	14 days					
	F1	F2	F3	Avg	F1	F2	F3	Avg	
F 0	4.4	4.52	4.61	4.51	4.69	4.72	4.72	4.71	
F 10	4.58	4.63	4.63	4.61	4.82	4.84	4.85	4.84	
F 15	4.68	4.82	4.83	4.78	5.00	5.03	5.02	5.02	
F 20	4.79	4.82	4.83	4.81	5.13	5.15	5.16	5.15	
F 25	4.89	4.9	4.93	4.91	5.21	5.24	5.25	5.23	
F 30	4.8	4.82	4.83	4.82	5.02	5.03	5.04	5.03	
F 35	4.77	4.78	4.78	4.78	4.91	4.92	4.92	4.92	

	Tai)1e 4.2.c. (itrasonic Pu	ise velocity of	on concrete (2	to days &	90 days	6)
	Ultraso	onic Pulse Ve	elocity (km/Sec)					
Mix	28 days	5			90 days			
	F1	F2	F3	Avg	F1	F2	F3	Avg
F 0	4.87	4.89	4.9	4.89	5.14	5.16	5.16	5.15
F 10	5.02	5.04	5.04	5.03	5.23	5.25	5.25	5.24
F 15	5.17	5.18	5.19	5.18	5.31	5.33	5.33	5.32
F 20	5.25	5.27	5.27	5.26	5.38	5.4	5.4	5.39
F 25	5.32	5.34	5.34	5.33	5.41	5.43	5.43	5.42
F 30	5.12	5.14	5.14	5.13	5.18	5.2	5.21	5.20

Table 4.2.c. Ultrasonic Pulse Velocity of concrete (28 days & 90 days)

Table 4.3. Effect of Fly Ash on Quality of Concrete with Age

5.12

5.14

5.14

5.13

5.03

	Quality	Quality of Concrete Mixes for all replacements levels (from 0 to 35%)							
Mix	1 day	3 days	7 days	14 days	28 days	90 days			
F 0	G	G	E	E	E	E			
F 10	G	G	E	E	E	E			
F 15	G	G	E	E	E	E			
F 20	G	E	E	E	E	E			
F 25	G	E	E	E	E	E			
F 30	G	E	E	E	E	E			
F 35	G	G	E	E	E	E			

E = Excellent; G = Good

F 35

5.02

5.04

The effect of fly ash on the quality of fly ash based mixtures with curing age for all mixes was shown in Table 4.3. The quality assessment of control mix (G0) with age shows that is found to be good at early ages of 1 and 3 days. However, as the time increases from 3 to 90 days, the quality of concrete changes from good to excellent. Similar trend has been observed for mixtures F10 to F35. Amongst the Fly Ash based mixtures from F0 to F35, F25 mix shows good to excellent quality and higher UPV values in comparison with other mixes. Hence 25% Fly Ash replacement has been considered as an optimum replacement level.

4.3.2 Relationship Between Compressive Strength And Upv Of Fly Ash Mixes:

5.04

From the literature review, it was concluded that there is no definite relationship was existing between UPV and Compressive strength of Fly Ash blended concrete. Hence a relationship between compressive strength of Fly Ash blended concrete and UPV has been developed.

Fig 4.1 (a, b, c, d, e, f & g) shows the relationship between compressive strength of fly ash mixtures (F0, F10, F15, F20, F25, F30 & F35) and UPV at all ages.

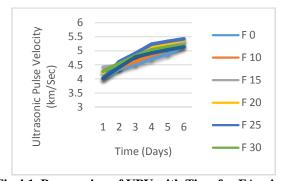


Fig 4.1. Progression of UPV with Time for FA mixes

From the experimental results, exponential relationship between cube compressive strength and UPV has been proposed under:

- y = 0.0636 e1.3017 (UPV), R2 = 0.9448 for control mix (F0)
- y = 0.011 e1.6495 (UPV), R2 = 0.8464 for 10% FA (F10)
- y = 0.0039 e1.8153 (UPV), R2 = 0.8464 for 15% FA (F15)
- y = 0.0087 e1.6444 (UPV), R2 = 0.9284 for 20% FA (F20)
- y = 0.0096 e1.6116 (UPV), R2 = 0.9548 for 25% FA (F25)
- y = 0.0004 e2.2779 (UPV), R2 = 0.9515 for 30% FA (F30)
- y = 0.0016 e2.0519 (UPV), R2 = 0.9802 for 35% FA (F35)

Where, y = Cube compressive strength in MPa

UPV = Ultrasonic Pulse Velocity in km/sec

The above equations were useful in predicting the compressive strength of fly ash based concrete for different conditions in terms of UPV at any age and any dosage of Fly Ash.

Table 4.4. Effect of Fly Ash on Dynamic Modulus of Elasticity with Age

Dynamic Modulus of Elasticity (GPa)						
Mix	1 day	3 days	7 days	14 days	28 days	90 days
F 0	35.63	41.60	44.85	48.92	52.65	58.56
F 10	39.83	42.95	46.93	51.58	55.86	60.62
F 15	42.88	44.32	50.31	55.49	59.17	62.49
F 20	39.08	45.12	51.09	58.41	61.08	64.14
F 25	35.63	46.93	53.09	60.39	62.72	64.85
F 30	40.20	45.52	51.16	55.79	58.10	59.55
F 35	35.46	42.95	50.31	53.30	55.86	58.10

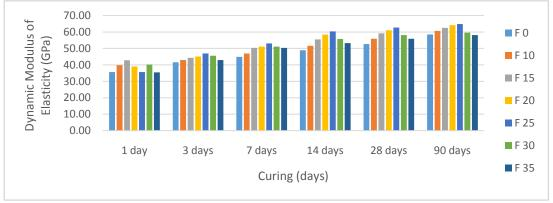


Fig 4.2. Progression of Dynamic Modulus of Elasticity with Time for FA mixes

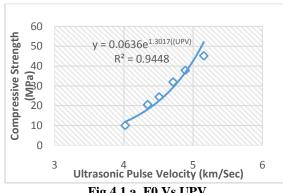


Fig 4.1.a. F0 Vs UPV

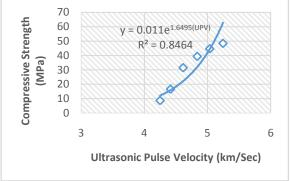


Fig 4.1.b. F10 Vs UPV

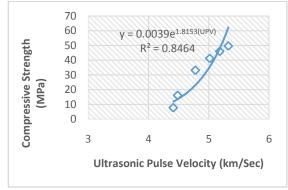


Fig 4.1.c. F15 Vs UPV

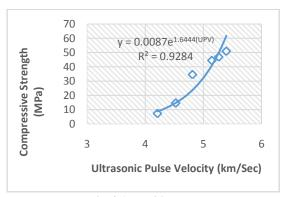
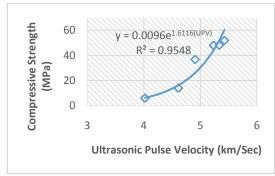


Fig 4.1.d. F20 Vs UPV



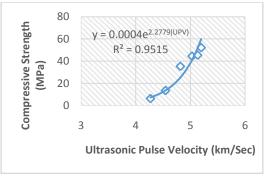


Fig 4.1.e. F25 Vs UPV

Fig 4.1.f. F30 Vs UPV

V. Conclusion

The UPV values are higher at 28 days and beyond 28 days for mixtures with 25% Fly Ash content.

- 1. At the one day hydration, the quality of RCC with Fly Ash is found to be good for all mixes. However, from the ages of 3 to 90 days the quality was improved from good to excellent due to the contribution of Pozzolanic reactions of Fly Ah.
- 2. Use of UPV measurements is adequate to evaluate the compressive strength and dynamic modulus of elasticity of Fly Ash based concretes from different replacement levels of Fly Ash. Also a model was proposed for time dependent dynamic modulus of elasticity of Fly Ash based concrete.

Future Scope:

This work shall be extended to study the effect of other mineral admixtures like Silica Fume, Rice Husk Ash and Meta Kaolin etc.

References

- [1]. Swamy R N & Bouikni A (1990). Some engineering properties of slag concrete as influenced by mix proportioning and curing. ACI Materials Journal, 87(3).
- [2]. Cao C, Sun W & Qin H (2000). The analysis on strength and fly ash effect of concrete with high volume fly ash. Cement and concrete research, 30(1), 71-75.
- [3]. Vahedifard F, Nili M & Meehan C L (2010). Assessing the effects of supplementary cementitious materials on the performance of low-cement roller compacted concrete pavement. Construction and Building Materials, 24(12), 2528-2535.
- [4]. Yıldırım H & Sengul O (2011). Modulus of elasticity of substandard and normal concretes. Construction and Building Materials, 25(4), 1645-1652.
- [5]. Siddique R (2003). Effect of fine aggregate replacement with Class F fly ash on the mechanical properties of concrete. Cement and Concrete research, 33(4), 539-547.
- [6]. Madhkhan M, Azizkhani R & Harchegani M T (2012). Effects of pozzolans together with steel and polypropylene fibers on mechanical properties of RCC pavements. Construction and Building Materials, 26(1), 102-112.
- [7]. Kumar P & Kaushik S K (2003). Some trends in the use of concrete: Indian scenario. Indian Concrete Journal, 77(12), 1503-1508.
- [8]. Naik T R, Chun Y M, Kraus R N, Singh S, Pennock L C & Ramme B W (2001). Strength and durability of roller-compacted HVFA concrete pavements. Practice Periodical on Structural Design and Construction, 6(4), 154-165.
- [9]. Atiş C D (2005). Strength properties of high-volume fly ash roller compacted and workable concrete and influence of curing condition. Cement and Concrete Research, 35(6), 1112-1121.
- [10]. Mardani-Aghabaglou A & Ramyar K (2013). Mechanical properties of high-volume fly ash roller compacted concrete designed by maximum density method. Construction and Building Materials, 38, 356-364.
- [11]. Rao S K, P Sravana & Rao T C (2015). Analysis on strength and Fly ash effect of Roller compacted concrete pavement Using M-sand. I-Manager Journal on Structural Engineering, Vol.4 No.1, March May 2015,
- [12]. Rao S K, P Sravana & Rao T C (2015). Experimental Investigation on Pozzolanic effect of fly ash in Roller compacted concrete pavement using Manufactured Sand as fine Aggregate. Research India Publications International Journal of Applied Engineering Research, Vol.10 No.8, pp 20669- 20682.
- [13]. Shariq M, Prasad J & Masood A (2013). Studies in ultrasonic pulse velocity of concrete containing GGBFS. Construction and Building Materials 40, 944-950.
- [14]. Jones R, & Façaoaru I (1969). Recommendations for testing concrete by the ultrasonic pulse method. Materials and Structures, 2(4), 275-284.
- [15]. IS 13311, Part I "Standard Code of Practice for Non-Destructive Testing of Concrete: Part 1— Ultrasonic Pulse Velocity", Bureau of Indian Standards, New Delhi, 1992.
- [16]. Qixian L & Bungey J H (1996). Using compression wave ultrasonic transducers to measure the velocity of surface waves and hence determine dynamic modulus of elasticity for concrete. Construction and building materials, 10(4), 237-242.
- [17]. Wen S Y & Li X B (2000). Experimental study on young's modulus of concrete. Journal of Central South University of Technology, 7(1), 43-45.
- [18]. Qasrawi H Y (2000). Concrete strength by combined nondestructive methods simply and reliably predicted. Cement and Concrete Research, 30(5), 739-746.
- [19]. Kolluru S V, Popovics J S & Shah S P (2000). Determining elastic properties of concrete using vibrational resonance frequencies of standard test cylinders. Cement Concrete and Aggregates, 22(2), 81-89.
- [20]. Yaman I O, Inci G, Yesiller N & Aktan H M (2001). Ultrasonic pulse velocity in concrete using direct and indirect transmission. ACI Materials Journal, 98(6), 450.

- [21]. Choudhari N K, Kumar A, Kumar Y & Gupta R (2002). Evaluation of elastic moduli of concrete by ultrasonic velocity. In National seminar of Indian Society of Non-destructive Test (ISNT), Chennai, India.
- [22]. Conrad M, Aufleger M & Malkawi A H (2003). Investigations on the modulus of elasticity of young RCC.
- [23]. Washer G, Fuchs P, Graybeal B & Hartmann J L (2004). Ultrasonic testing of reactive powder concrete. Ultrasonic, Ferroelectrics, and Frequency Control, IEEE Transactions on, 51(2), 193-201.
- [24]. ACI 116R-99(1999), Manual of concrete practice, part 1, American Concrete institute,
- [25]. ACI 325 10R-95(2000), State-of-the-Art report on roller compacted concrete pavements, ACI manual of concrete practice,
- [26]. Adaska W S (2006). Roller-Compacted Concrete (RCC). Significance of Tests and Properties of Concrete and Concrete-making Materials, 595.
- [27]. IS 4031-1999. Methods of physical tests for hydraulic cement,
- [28]. BIS 383-1970. Indian Standard specification for coarse and fine aggregates from natural sources for concrete (Second Revision)
- [29]. ACI 211 3R-02(2002), Guide for Selecting Proportions for No-Slump Concrete,
- [30]. Krishna Rao S, Chandra Sekhar Rao T & Sravana P. (2013, February). Effect of Manufacture sand on Strength Characteristics of Roller Compacted Concrete. In International Journal of Engineering Research and Technology (Vol. 2, No. 2 (February-2013)). ESRSA Publications.
- [31]. Rao S K, P Sravana & Rao T C (2015) "Design and analysis of Roller Compacted Concrete pavements in low volume roads in India", i-Manager Journal on Civil Engineering, Vol.5 No.2,
- [32]. Rao S K, P Sravana & Rao T C (2015) "Investigation on pozzolanic effect of Fly ash in Roller Compacted Concrete pavement", IRACST-Engineering Science and Technology: An International Journal (ESTIJ), Vol.5 No.2, pp.202-206.
- [33]. IS: 516-1959, Indian standard code of practice -Methods of test for strength of concrete, Bureau of Indian Standards, New Delhi, India.
- [34]. Demirboğa R, Türkmen İ & Karakoc M. B. (2004). Relationship between ultrasonic velocity and compressive strength for high-volume mineral-admixture concrete. Cement and Concrete Research, 34(12), 2329-2336.
- [35]. Atici U (2011). Prediction of the strength of mineral admixture concrete using multivariable regression analysis and an artificial neural network. Expert Systems with applications, 38(8), 9609-9618.
- [36]. Trtnik G, Kavčič F & Turk G (2009). Prediction of concrete strength using ultrasonic pulse
- [37]. Panzera T H, Christoforo A L, Bowen C R, Cota F P & Borges P H R (2011). Ultrasonic pulse velocity evaluation of cementitious materials. INTECH Open Access Publisher.
- [38]. Turgut P (2004). Research into the correlation between concrete strength and UPV values. NDT. 2(12).
- [39]. Hannachi S & Guetteche M N (2012). Application of the Combined Method for Evaluating the Compressive Strength of Concrete on Site. Open Journal of Civil Engineering, 2(01), 16.
- [40]. Neville, A. M. (1995). Properties of concrete.
- [41]. Omer S A, Demirboga R & Khushefati W H (2015). Relationship between compressive strength and UPV of GGBFS based Geopolymer mortars exposed to elevated temperatures. Construction and Building Materials, 94, 189-195.
- [42]. Kar A, Halabe U B, Ray I & Unnikrishnan A (2013). Nondestructive characterizations of alkali activated fly ash and/or slag concrete. European Scientific Journal, 9(24).
- [43]. Singh G & Siddique R (2012). Effect of waste foundry sand (WFS) as partial replacement of sand on the strength, ultrasonic pulse velocity and permeability of concrete. Construction and building materials, 26(1), 416-422.
- [44]. Ahn N S & Fowler D W (2001). An experimental study on the guidelines for using higher contents of aggregate micro fines in Portland cement concrete (No. Research Report). International Center for Aggregates Research, University of Texas at Austin.
- [45]. Teng S, Lim T Y D & Divsholi B S (2013). Durability and mechanical properties of high strength concrete incorporating ultra fine ground granulated blast-furnace slag. Construction and Building Materials, 40, 875-881.
- [46]. Salman M & Al-Amawee H (2006). The ratio between static and dynamic modulus of elasticity in normal and high strength concrete. Journal of Engineering and Development, 10(2), 163-174.
- [47]. IRC SP: 62-2014 (2014), "guidelines for design and construction of cement concrete pavements for low volume roads", The Indian Roads Congress, New Delhi
- [48]. IS 1727 (1967) "Methods of test for pozzolanic materials", Bureau of Indian Standards, New Delhi, 1967,
- [49]. Pu X (1999). Investigation on pozzolanic effect of mineral additives in cement and concrete by specific strength index. Cement and Concrete Research, 29(6), 951-955.
- [50]. NTPC report "Fly ash for Cement Concrete",
- [51]. Rao S K, Sravana P & Rao T C (2016). Investigating the effect of sand on abrasion resistance of Fly Ash Concrete (FC). Construction and Building Materials, 118, 352-363.
- [52]. Krishna Rao S, Sravana P & Chandrasekhar Rao T (2016). Relation between Cantabro Loss and Surface Abrasion Resistance of Fly Ash Roller Compacted Concrete (FRCC). In Advanced Engineering Forum (Vol. 16, pp. 52-68). Trans Tech Publications.
- [53]. Rao S K, Sravana P & Rao T C (2016). Experimental studies in ultrasonic pulse velocity of roller compacted concrete containing GGBS and M-sand. ARPN Journal of Engineering and Applied Sciences, 11(3).
- [54]. Rao S K, Sravana P & Rao T C (2016). Abrasion resistance and mechanical properties of Roller Compacted Concrete with GGBS. Construction and Building Materials, 114, 925-933.
- [55]. Rao S K, Sravana P & Rao T C (2015). Evaluation of Dynamic Elastic Modulus of Roller Compacted Concrete Containing GGBS and M-Sand. I-Manager's Journal on Civil Engineering, 6(1), 21.
- [56]. Rao S K, Sravana P & Rao T C (2016). Relationship between Ultrasonic Pulse Velocity and Compressive Strength for Roller Compacted Concrete containing GGBS. International Journal of Applied Engineering Research, 11(3), 2077-2084.
- [57]. Rao S K, Sravana P & Rao T C (2015). Investigation on Pozzolanic Effect of Mineral Admixtures in Roller Compacted Concrete Pavement. I-Manager's Journal on Structural Engineering, 4(2), 28.
- [58]. Rao S K, Sravana P & Rao T C (2016). Investigating the effect of M-sand on abrasion resistance of Roller Compacted Concrete containing GGBS. Construction and Building Materials, 122.

R Rajesh Kumar" An Experimental Investigation on Effect of Fly Ash on Upv of Fly Ash Blended Concrete with Age" International Journal of Engineering Science Invention (IJESI), Vol. 08, No. 03, 2019, PP 86-95