Cloud Centric Vision for Worldwide Implementation of Internet of Things

Dr.Sujit Panda¹, Kamalkant Shaw²,R Subba rao³

^{1,2}Associate Professor, Department of Computer Science Engineering, Gandhi Institute For Technology (GIFT), Bhubaneswar

³ Assistant Professor, Department of Computer Science Engineering, Gandhi Engineering College, Bhubaneswar

Ubiquitous sensing enabled by Wireless Sensor Network (WSN) technologies cuts across many areas of modern day living. This offers the ability to measure, infer and understand environmental indicators, from delicate ecologies and natural resources to urban environments. The proliferation of these devices in a communicating—actuating network creates the Internet of Things (IoT), wherein sensors and actuators blend seamlessly with the environment around us, and the information is shared across platforms in order to develop a common operating picture (COP). Fueled by the recent adaptation of a variety of enabling wireless technologies such as RFID tags and embedded sensor and actuator nodes, the IoT has stepped out of its infancy and is the next revolutionary technology in transforming the Internet into a fully integrated Future Internet. As we move from www (static pages web) to web2 (social networking web) to web3 (ubiquitous computing web), the need for data-on-demand using sophisticated intuitive queries increases significantly. This paper presents a Cloud centric vision for worldwide implementation of Internet of Things. The key enabling technologies and application domains that are likely to drive IoT research in the near future are discussed. A Cloud implementation using Aneka, which is based on interaction of private and public Clouds is presented. We conclude our IoT vision by expanding on the need for convergence of WSN, the Internet and distributed computing directed at technological research community.

I. Introduction

The next wave in the era of computing will be outside the realm of the traditional desktop. In the Internet of Things (IoT) paradigm, many of the objects that surround us will be on the network in one form or another. Radio Frequency IDentification (RFID) and sensor network technologies will rise to meet this new challenge, in which information and communication systems are invisibly embedded in the environment around us. This results in the generation of enormous amounts of data which have to be stored, processed and presented in a seamless, efficient, and easily interpretable form. This model will consist of services that are commodities and delivered in a manner similar to traditional commodities. Cloud computing can provide the virtual infrastructure for such utility computing which integrates monitoring devices, storage devices, analytics tools, visualization platforms and client delivery. The cost based model that Cloud computing offers will enable end-to-end service provisioning for businesses and users to access applications on demand from anywhere.

(2) Smart connectivity with existing networks and context-aware computation using network resources is an indispensable part of IoT. With the growing presence of WiFi and 4G-LTE wireless Inter-net access, the evolution towards ubiquitous information and com-munication networks is already evident. However, for the Internet of Things vision to successfully emerge, the computing paradigm will need to go beyond traditional mobile computing scenarios that use smart phones and portables, and evolve into connect-ing everyday existing objects and embedding intelligence into our environment. For technology to disappear from the conscious-ness of the user, the Internet of Things demands: (1) a shared understanding of the situation of its users and their appliances, software architectures and pervasive communication networks to process and convey the contextual information to where it is rel-evant, and (3) the analytics tools in the Internet of Things that aim for autonomous and smart behavior. With these three fundamental grounds in place, smart connectivity and context-aware computa-tion can be accomplished.

The term Internet of Things was first coined by Kevin Ashton in 1999 in the context of supply chain management [1]. However, in the past decade, the definition has been more inclusive cover-ing wide range of applications like healthcare, utilities, transport, etc. [2]. Although the definition of 'Things' has changed as technology evolved, the main goal of making a computer sense infor-mation without the aid of human intervention remains the same. A radical evolution of the current Internet into a Network of in-terconnected objects that not only harvests information from the environment (sensing) and interacts with the physical world (actu-

ation/command/control), but also uses existing Internet standards to provide services for information transfer, analytics, applications, and communications. Fueled by the prevalence of devices enabled by open wireless technology such as Bluetooth, radio frequency identification (RFID), Wi-Fi, and telephonic data services as well as embedded sensor and actuator nodes, IoT has stepped out of its in- fancy and is on the verge of transforming the current static Internet into a fully integrated Future Internet [3]. The Internet revolution led to the interconnection between people at an unprecedented scale and pace. The next revolution will be the interconnection be-tween objects to create a smart environment. Only in 2011 did the number of interconnected devices on the planet overtake the ac-tual number of people. Currently there are 9 billion interconnected devices and it is expected to reach 24 billion devices by 2020. According to the GSMA, this amounts to \$1.3 trillion revenue op-portunities for mobile network operators alone spanning vertical segments such as health, automotive, utilities and consumer elec-tronics. A schematic of the interconnection of objects is depicted in Fig. 1, where the application domains are chosen based on the scale of the impact of the data generated. The users span from individual to national level organizations addressing wide ranging issues.

This paper presents the current trends in IoT research propelled by applications and the need for convergence in several interdisciplinary technologies. Specifically, in Section 2, we present the overall IoT vision and the technologies that will achieve it followed by some common definitions in the area along with some trends and taxonomy of IoT in Section 3. We discuss several application domains in IoT with a new approach in defining them in Section 4 and Section 5 provides our Cloud centric IoT vision. A case study of data analytics on the Aneka/Azure cloud platform is given in Section 6 and we conclude with discussions on open challenges and future trends in Section 7. **2. Ubiquitous computing in the next decade**

The effort by researchers to create a human-to-human inter-face through technology in the late 1980s resulted in the creation of the ubiquitous computing discipline, whose objective is to em-bed technology into the background of everyday life. Currently, we are in the post-PC era where smart phones and other handheld devices are changing our environment by making it more interactive as well as informative. Mark Weiser, the forefather of Ubiquitous Computing (ubicomp), defined a smart environment [4] as "the physical world that is richly and invisibly interwoven with sensors, actuators, displays, and computational elements, embedded seamlessly in the everyday objects of our lives, and connected through a continuous network".

The creation of the Internet has marked a foremost milestone towards achieving ubicomp's vision which enables individual devices to communicate with any other device in the world. The inter-networking reveals the potential of a seemingly endless amount of distributed computing resources and storage owned by various owners.

(3) software architectures and pervasive communication networks to process and convey the contextual information to where it is rel-evant, and (3) the analytics tools in the Internet of Things that aim for autonomous and smart behavior. With these three fundamental grounds in place, smart connectivity and context-aware computation can be accomplished.

The term Internet of Things was first coined by Kevin Ashton in 1999 in the context of supply chain management [1]. However, in the past decade, the definition has been more inclusive cover-ing wide range of applications like healthcare, utilities, transport, etc. [2]. Although the definition of 'Things' has changed as technology evolved, the main goal of making a computer sense infor-mation without the aid of human intervention remains the same. A radical evolution of the current Internet into a Network of in-terconnected objects that not only harvests information from the environment (sensing) and interacts with the physical world (actuation/command/control), but also uses existing Internet standards to provide services for information transfer, analytics, applications, and communications. Fueled by the prevalence of devices enabled by open wireless technology such as Bluetooth, radio frequency identification (RFID), Wi-Fi, and telephonic data services as well as embedded sensor and actuator nodes, IoT has stepped out of its in-fancy and is on the verge of transforming the current static Internet into a fully integrated Future Internet [3]. The Internet revolution led to the interconnection between people at an unprecedented scale and pace. The next revolution will be the interconnection be-tween objects to create a smart environment. Only in 2011 did the number of interconnected devices on the planet overtake the ac-tual number of people. Currently there are 9 billion interconnected devices and it is expected to reach 24 billion devices by 2020. According to the GSMA, this amounts to \$1.3 trillion revenue op-portunities for mobile network operators alone spanning vertical segments such as health, automotive, utilities and consumer elec-tronics. A schematic of the interconnection of objects is depicted in Fig. 1, where the application domains are chosen based on the scale of the impact of the data generated. The users span from individual to national level organizations addressing wide ranging issues.

This paper presents the current trends in IoT research propelled by applications and the need for convergence in several interdisciplinary technologies. Specifically, in Section 2, we present the overall IoT vision and the technologies that will achieve it followed by some common definitions in the area along with some trends and taxonomy of IoT in Section 3. We discuss several application domains in IoT with a new

approach in defining them in Section 4 and Section 5 provides our Cloud centric IoT vision. A case study of data analytics on the Aneka/Azure cloud platform is given in Section 6 and we conclude with discussions on open challenges and future trends in Section 7.

II. Ubiquitous Computing In The Next Decade

The effort by researchers to create a human-to-human inter-face through technology in the late 1980s resulted in the creation of the ubiquitous computing discipline, whose objective is to em-bed technology into the background of everyday life. Currently, we are in the post-PC era where smart phones and other handheld devices are changing our environment by making it more interactive as well as informative. Mark Weiser, the forefather of Ubiquitous Computing (ubicomp), defined a smart environment [4] as "the physical world that is richly and invisibly interwoven with sensors, actuators, displays, and computational elements, embedded seamlessly in the everyday objects of our lives, and connected through a continuous network".

The creation of the Internet has marked a foremost milestone towards achieving ubicomp's vision which enables individual devices to communicate with any other device in the world. The inter-networking reveals the potential of a seemingly endless amount of distributed computing resources and storage owned by various owners.

In contrast to Weiser's Calm computing approach, Rogers proposes a human centric ubicomp which makes use of human creativity in exploiting the environment and extending their capa-bilities [5]. He proposes a domain specific ubicomp solution when he says—"In terms of who should benefit, it is useful to think of how ubicomp technologies can be developed not for the Sal's of the world, but for particular domains that can be set up and cus-tomized by an individual firm or organization, such as for agricul-tural production, environmental restoration or retailing".

Caceres and Friday [6] discuss the progress, opportunities and challenges during the 20 year anniversary of ubicomp. They discuss the building blocks of ubicomp and the characteristics of the system to adapt to the changing world. More importantly, they identify two critical technologies for growing the ubicomp infrastructure—Cloud Computing and the Internet of Things.

The advancements and convergence of micro-electro-mechan-ical systems (MEMS) technology, wireless communications, and digital electronics has resulted in the development of miniature devices having the ability to sense, compute, and communicate wirelessly in short distances. These miniature devices called nodes interconnect to form a wireless sensor networks (WSN) and find wide ranging applications in environmental monitoring, infras-tructure monitoring, traffic monitoring, retail, etc. [7]. This has the ability to provide a ubiquitous sensing capability which is critical in realizing the overall vision of ubicomp as outlined by Weiser [4]. For the realization of a complete IoT vision, efficient, secure, scal-able and market oriented computing and storage resourcing is es-sential. Cloud computing [6] is the most recent paradigm to emerge which promises reliable services delivered through next genera-tion data centers that are based on virtualized storage technolo-gies. This platform acts as a receiver of data from the ubiquitous sensors; as a computer to analyze and interpret the data; as well as providing the user with easy to understand web based visual-ization. The ubiquitous sensing and processing works in the back-ground, hidden from the user.

This novel integrated Sensor–Actuator–Internet framework shall form the core technology around which a smart environment will be shaped: information generated will be shared across di-verse platforms and applications, to develop a common operating picture (COP) of an environment, where control of certain unrestricted 'Things' is made possible. As we move from www (static pages web) to web2 (social networking web) to web3 (ubiquitous computing web), the need for data-on-demand using sophisticated intuitive queries increases. To take full advantage of the available Internet technology, there is a need to deploy large-scale, platform-independent, wireless sensor network infrastructure that includes data management and processing, actuation and analytics. Cloud computing promises high reliability, scalability and autonomy to provide ubiquitous access, dynamic resource discovery and com-posability required for the next generation Internet of Things ap-plications. Consumers will be able to choose the service level by changing the Quality of Service parameters.

III. Definitions, Trends And Elements

3.1. Definitions

As identified by Atzori et al. [8], Internet of Things can be re-alized in three paradigms—internet-oriented (middleware), things oriented (sensors) and semantic-oriented (knowledge). Although this type of delineation is required due to the interdisciplinary na-ture of the subject, the usefulness of IoT can be unleashed only in an application domain where the three paradigms intersect. The RFID group defines the Internet of Things as –

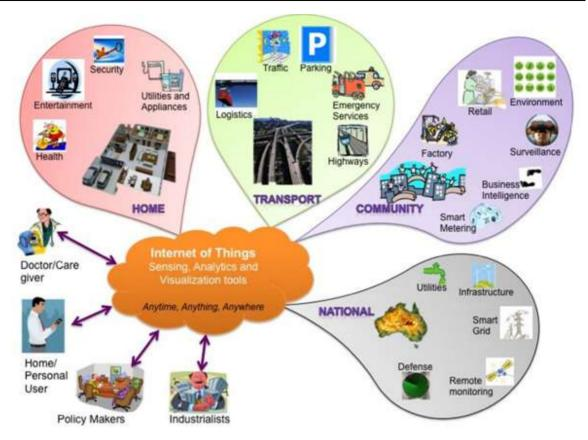


Fig. 1. Internet of Things schematic showing the end users and application areas based on data.

 The worldwide network of interconnected objects uniquely addressable based on standard communication protocols.

According to Cluster of European research projects on the Internet of Things [2] -

'Things' are active participants in business, information and social processes where they are enabled to
interact and com-municate among themselves and with the environment by ex-changing data and
information sensed about the environment, while reacting autonomously to the real/physical world events
and influencing it by running processes that trigger actions and create services with or without direct human
intervention.

According to Forrester [9], a smart environment -

 Uses information and communications technologies to make the critical infrastructure components and services of a city's administration, education, healthcare, public safety, real estate, transportation and utilities more aware, interactive and efficient.

In our definition, we make the definition more user centric and do not restrict it to any standard communication protocol. This will allow long-lasting applications to be developed and deployed using the available state-of-the-art protocols at any given point in time. Our definition of the Internet of Things for smart environments is –

Interconnection of sensing and actuating devices providing the ability to share information across platforms
through a uni-fied framework, developing a common operating picture for enabling innovative applications.
This is achieved by seamless ubiquitous sensing, data analytics and information representa-tion with Cloud
computing as the unifying framework.

3.2. Trends

Internet of Things has been identified as one of the emerging technologies in IT as noted in Gartner's IT Hype Cycle (see Fig. 2). A Hype Cycle [10] is a way to represent the emergence, adoption, maturity, and impact on applications of specific technologies. It has been forecasted that IoT will take 5–10 years for market adoption.

The popularity of different paradigms varies with time. The web search popularity, as measured by the Google search trends during the last 10 years for the terms Internet of Things, Wireless Sensor Networks and Ubiquitous Computing are shown in Fig. 3 [11]. As it can be seen, since IoT has come into existence, search volume is consistently increasing with the falling trend for Wireless Sensor Networks. As per Google's search forecast (dotted line in Fig. 3), this trend is likely to continue as other enabling technologies converge to form a genuine Internet of Things.

3.3. IoT elements

We present a taxonomy that will aid in defining the components required for the Internet of Things from a high level per-spective. Specific taxonomies of each component can be found elsewhere [12–14]. There are three IoT components which enables seamless ubicomp: (a) Hardware—made up of sensors, actuators and embedded communication hardware (b) Middleware—on de-mand storage and computing tools for data analytics and (c) Presentation—novel easy to understand visualization and interpre-tation tools which can be widely accessed on different platforms and which can be designed for different applications. In this sec-tion, we discuss a few enabling technologies in these categories which will make up the three components stated above.

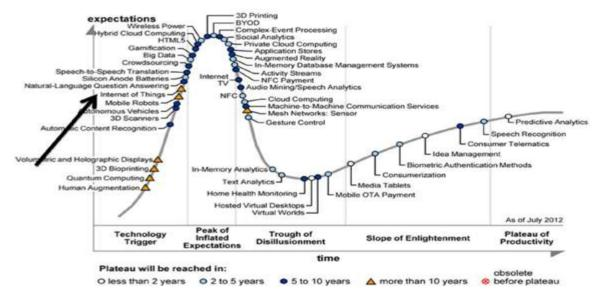


Fig. 2. Gartner 2012 Hype Cycle of emerging technologies.

Source: Gartner Inc. [10].

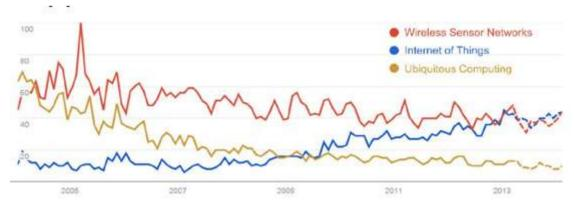


Fig. 3. Google search trends since 2004 for terms Internet of Things, Wireless Sensor Networks, Ubiquitous Computing.

3.3.1. Radio Frequency Identification (RFID)

RFID technology is a major breakthrough in the embedded com-munication paradigm which enables design of microchips for wire-less data communication. They help in the automatic identification of anything they are attached to acting as an electronic barcode [15,16]. The passive RFID tags are not battery powered and they use the power of the reader's interrogation signal to communicate the ID to the RFID reader. This has resulted in many applications par-ticularly in retail and supply chain management. The applications can be found in transportation (replacement of tickets, registra-tion stickers) and access control applications as well. The passive tags are currently being used in many bank cards and road toll tags which are among the first global deployments. Active RFID readers have their own battery supply and can instantiate the communi-cation. Of the several applications, the main application of active RFID tags is in port containers [16] for monitoring cargo.

3.3.2. Wireless Sensor Networks (WSN)

Recent technological advances in low power integrated circuits and wireless communications have made available efficient, low cost, low power miniature devices for use in remote sensing ap-plications. The combination of these factors has improved the vi-ability of utilizing a sensor network consisting of a large number of intelligent sensors, enabling the collection, processing, analysis and dissemination of valuable information, gathered in a variety of environments [7]. Active RFID is nearly the same as the lower end WSN nodes with limited processing capability and storage. The scientific challenges that must be overcome in order to realize the enormous potential of WSNs are substantial and multidisciplinary in nature [7]. Sensor data are shared among sensor nodes and sent to a distributed or centralized system for analytics. The components that make up the WSN monitoring network include:

- (a) WSN hardware—Typically a node (WSN core hardware) con-tains sensor interfaces, processing units, transceiver units and power supply. Almost always, they comprise of multiple A/D converters for sensor interfacing and more modern sensor nodes have the ability to communicate using one frequency band making them more versatile [7].
- (b) WSN communication stack—The nodes are expected to be de-ployed in an ad-hoc manner for most applications. Designing an appropriate topology, routing and MAC layer is critical for the scalability and longevity of the deployed network. Nodes in a WSN need to communicate among themselves to transmit data in single or multi-hop to a base station. Node drop outs, and consequent degraded network lifetimes, are frequent. The communication stack at the sink node should be able to inter-act with the outside world through the Internet to act as a gate-way to the WSN subnet and the Internet [17].
- (c) WSN Middleware—A mechanism to combine cyber infrastruc-ture with a Service Oriented Architecture (SOA) and sensor net-works to provide access to heterogeneous sensor resources in a deployment independent manner [17]. This is based on the idea of isolating resources that can be used by several applications. A platform-independent middleware for developing sensor applications is required, such as an Open Sensor Web Architecture (OSWA) [18]. OSWA is built upon a uniform set of operations and standard data representations as defined in the Sensor Web Enablement Method (SWE) by the Open Geospatial Consortium (OGC).
- (d) Secure Data aggregation—An efficient and secure data aggre-gation method is required for extending the lifetime of the network as well as ensuring reliable data collected from sen-sors [18]. Node failures are a common characteristic of WSNs, the network topology should have the capability to heal it-self. Ensuring security is critical as the system is automatically linked to actuators and protecting the systems from intruders becomes very important.

3.3.3. Addressing schemes

The ability to uniquely identify 'Things' is critical for the success of IoT. This will not only allow us to uniquely identify billions of devices but also to control remote devices through the Internet. The few most critical features of creating a unique address are: uniqueness, reliability, persistence and scalability.

Every element that is already connected and those that are go-ing to be connected, must be identified by their unique identifica-tion, location and functionalities. The current IPv4 may support to an extent where a group of cohabiting sensor devices can be identi-fied geographically, but not individually. The Internet Mobility at-tributes in the IPV6 may alleviate some of the device identification problems; however, the heterogeneous nature of wireless nodes, variable data types, concurrent operations and confluence of data from devices exacerbates the problem further [19].

Persistent network functioning to channel the data traffic ubiquitously and relentlessly is another aspect of IoT. Although, the TCP/IP takes care of this mechanism by routing in a more reliable and efficient way, from source to destination, the IoT faces a bottleneck at the interface between the gateway and wireless sensor

devices. Furthermore, the scalability of the device address of the existing network must be sustainable. The addition of networks and devices must not hamper the performance of the network, the functioning of the devices, the reliability of the data over the network or the effective use of the devices from the user interface.

To address these issues, the Uniform Resource Name (URN) sys-tem is considered fundamental for the development of IoT. URN creates replicas of the resources that can be accessed through the URL. With large amounts of spatial data being gathered, it is of-ten quite important to take advantage of the benefits of metadata for transferring the information from a database to the user via the Internet [20]. IPv6 also gives a very good option to access the resources uniquely and remotely. Another critical development in addressing is the development of a lightweight IPv6 that will en-able addressing home appliances uniquely.

Wireless sensor networks (considering them as building blocks of IoT), which run on a different stack compared to the Internet, cannot possess IPv6 stack to address individually and hence a subnet with a gateway having a URN will be required. With this in mind, we then need a layer for addressing sensor devices by the relevant gateway. At the subnet level, the URN for the sensor devices could be the unique IDs rather than human-friendly names as in the www, and a lookup table at the gateway to address this device. Further, at the node level each sensor will have a URN (as numbers) for sensors to be addressed by the gateway. The entire network now forms a web of connectivity from users (high-level) to sensors (low-level) that is addressable (through URN), accessible (through URL) and controllable (through URC).

3.3.4. Data storage and analytics

One of the most important outcomes of this emerging field is the creation of an unprecedented amount of data. Storage, owner-ship and expiry of the data become critical issues. The internet con-sumes up to 5% of the total energy generated today and with these types of demands, it is sure to go up even further. Hence, data cen-ters that run on harvested energy and are centralized will ensure energy efficiency as well as reliability. The data have to be stored and used intelligently for smart monitoring and actuation. It is im-portant to develop artificial intelligence algorithms which could be centralized or distributed based on the need. Novel fusion algorithms need to be developed to make sense of the data collected. State-of-the-art non-linear, temporal machine learning methods based on evolutionary algorithms, genetic algorithms, neural net-works, and other artificial intelligence techniques are necessary to achieve automated decision making. These systems show characteristics such as interoperability, integration and adaptive commu-nications. They also have a modular architecture both in terms of hardware system design as well as software development and are usually very well-suited for IoT applications. More importantly, a centralized infrastructure to support storage and analytics is required. This forms the IoT middleware layer and there are numer-ous challenges involved which are discussed in future sections. As of 2012, Cloud based storage solutions are becoming increasingly popular and in the years ahead, Cloud based analytics and visual-ization platforms are foreseen.

3.3.5. Visualization

Visualization is critical for an IoT application as this allows the interaction of the user with the environment. With recent advances in touch screen technologies, use of smart tablets and phones has become very intuitive. For a lay person to fully benefit from the IoT revolution, attractive and easy to understand visualization has to be created. As we move from 2D to 3D screens, more information can be provided in meaningful ways for consumers. This will also enable policy makers to convert data into knowledge, which is crit-ical in fast decision making. Extraction of meaningful information from raw data is non-trivial. This encompasses both event detec-tion and visualization of the associated raw and modeled data, with information represented according to the needs of the end-user.

IV. Applications

There are several application domains which will be impacted by the emerging Internet of Things. The applications can be classi-fied based on the type of network availability, coverage, scale, het-erogeneity, repeatability, user involvement and impact [21]. We categorize the applications into four application domains: (1) Per-sonal and Home; (2) Enterprize; (3) Utilities; and (4) Mobile. This is depicted in Fig. 1, which represents Personal and Home IoT at the scale of an individual or home, Enterprize IoT at the scale of a community, Utility IoT at a national or regional scale and Mo-bile IoT which is usually spread across other domains mainly due to the nature of connectivity and scale. There is a huge crossover in applications and the use of data between domains. For instance, the Personal and Home IoT produces electricity usage data in the house and makes it available to the electricity (utility) company which can in turn optimize the supply and demand in the Utility IoT. The internet enables sharing of data between different service providers in a seamless manner creating multiple business oppor-tunities. A few typical applications in each domain are given.

4.1. Personal and home

The sensor information collected is used only by the individuals who directly own the network. Usually WiFi is used as the back-bone enabling higher bandwidth data (video) transfer as well as higher sampling rates (Sound).

Ubiquitous healthcare [8] has been envisioned for the past two decades. IoT gives a perfect platform to realize this vision using body area sensors and IoT back end to upload the data to servers. For instance, a Smartphone can be used for communication along with several interfaces like Bluetooth for interfacing sensors mea-suring physiological parameters. So far, there are several applica-tions available for Apple iOS, Google Android and Windows Phone operating systems that measure various parameters. However, it is yet to be centralized in the cloud for general physicians to access the same.

An extension of the personal body area network is creating a home monitoring system for elderly care, which allows the doctor to monitor patients and the elderly in their homes thereby reducing hospitalization costs through early intervention and treatment [22,23].

Control of home equipment such as air conditioners, refriger-ators, washing machines etc., will allow better home and energy management. This will see consumers become involved in the IoT revolution in the same manner as the Internet revolution itself [24,25]. Social networking is set to undergo another transformation with billions of interconnected objects [26,27]. An interesting development will be using a Twitter like concept where individual 'Things' in the house can periodically tweet the readings which can be easily followed from anywhere creating a TweetOT. Although this provides a common framework using cloud for information ac-cess, a new security paradigm will be required for this to be fully realized [28].

4.2. Enterprize

We refer to the 'Network of Things' within a work environment as an enterprize based application. Information collected from such networks are used only by the owners and the data may be released selectively. Environmental monitoring is the first common application which is implemented to keep track of the number of occupants and manage the utilities within the building (e.g., HVAC, lighting).

Sensors have always been an integral part of the factory setup for security, automation, climate control, etc. This will eventually be replaced by a wireless system giving the flexibility to make changes to the setup whenever required. This is nothing but an IoT subnet dedicated to factory maintenance.

One of the major IoT application areas that is already draw-ing attention is Smart Environment IoT [21,28]. There are several testbeds being implemented and many more planned in the com-ing years. Smart environment includes subsystems as shown in Ta-ble 1 and the characteristics from a technological perspective are listed briefly. It should be noted that each of the sub domains cover many focus groups and the data will be shared. The applications or use-cases within the urban environment that can benefit from the realization of a smart city WSN capability are shown in Table 2. These applications are grouped according to their impact areas.

This includes the effect on citizens considering health and well be-ing issues; transport in light of its impact on mobility, productiv-ity, pollution; and services in terms of critical community services managed and provided by local government to city inhabitants.

4.3. Utilities

The information from the networks in this application domain is usually for service optimization rather than consumer consumption. It is already being used by utility companies (smart meter by electricity supply companies) for resource management in order to optimize cost vs. profit. These are made up of very extensive net-works (usually laid out by large organization on a regional and na-tional scale) for monitoring critical utilities and efficient resource management. The backbone network used can vary between cel-lular, WiFi and satellite communication.

Smart grid and smart metering is another potential IoT applica-tion which is being implemented around the world [38]. Efficient energy consumption can be achieved by continuously monitoring every electricity point within a house and using this information to modify the way electricity is consumed. This information at the city scale is used for maintaining the load balance within the grid ensuring high quality of service.

Video based IoT [39], which integrates image processing, com-puter vision and networking frameworks, will help develop a new challenging scientific research area at the intersection of video, infrared, microphone and network technologies. Surveillance, the most widely used camera network applications, helps track tar-gets, identify suspicious activities, detect left luggage and monitor unauthorized access. Automatic behavior analysis and event detection (as part of sophisticated video analytics) is in its infancy and breakthroughs are expected in the next decade as pointed out in the 2012 Gartner Chart (refer Fig. 2).

Water network monitoring and quality assurance of drinking water is another critical application that is being addressed using IoT. Sensors measuring critical water parameters are installed at important locations in

order to ensure high supply quality. This avoids accidental contamination among storm water drains, drinking water and sewage disposal. The same network can be extended to monitor irrigation in agricultural land. The network is also extended for monitoring soil parameters which allows informed decision making concerning agriculture [40].

4.4. Mobile

Citizens

Smart transportation and smart logistics are placed in a sepa-rate domain due to the nature of data sharing and backbone im-plementation required. Urban traffic is the main contributor to traffic noise pollution and a major contributor to urban air qual-ity degradation and greenhouse gas emissions. Traffic congestion directly imposes significant costs on economic and social activities in most cities. Supply chain efficiencies and productivity, includ-ing just-in-time operations, are severely impacted by this conges-tion causing freight delays and delivery schedule failures. Dynamic traffic information will affect freight movement, allow better plan-ning and improved scheduling. The transport IoT will enable the use of large scale WSNs for online monitoring of travel times, ori-gin-destination (O-D) route choice behavior, queue lengths and air pollutant and noise emissions. The IoT is likely to replace the traffic information provided by the existing sensor networks of inductive loop vehicle detectors employed at the intersections of existing traffic control systems. They will also underpin the devel-opment of scenario-based models for the planning and design of mitigation and alleviation plans, as well as improved algorithms for urban traffic control, including multi-objective control systems. Combined with information gathered from the urban traffic control

Table 1 Smart environment application domains.

	Smart home/office	Smart retail	Smart city	Smart agriculture/forest	Smart water	Smart transportation
Network size		Small	Medium	Medium/large	Large	Large
	Very few,		Many, polic	•		
Users	fam-	Few, community	makers,	Few, landowners,	Few, governmen	t Large, general public
	ily members	level	general public Rechargeable	policy makers		
Energy	Rechargeable	Rechargeable	battery, energy	Energy harvesting	Energy harvestin	gRechargeable battery,
	battery	battery	harvesting			Energy harvesting
	Wifi, 3G, 40	GWifi 3G 40	GWifi, 3G, 40	G	Satellite	8,
Internet	LTE	LTE	LTE	Wifi, satellite	communication,	Wifi, satellite
connectivity	backbone	backbone	backbone	communication	microwave links	,
Data	cuciicone	ouencone	oue no one	Local server		
	Local server	Local server	Shared server	shared server	Shared server	Shared server RFID, WSN, single
IoT devices	RFID, WSN	RFID, WSN	RFID, WSN	WSN	Single sensors	sensors
Bandwidth requirement	Small	Small	Large	Medium	Medium	Medium/large
requirement	Smart Santander					
Example	Aware	SAP future retail		SiSViA [33]	GBROOS [34],	A few trial
z.m.pre	11	S.II Idialo lotta	. [-1],	5.5 [55]	02110 00 [51],	implementations
testbeds	home [29]	center [30]	citySense [32]		SEMAT [35]	[36,37]

Table 2

Potential IoT applications identified by different focus groups of the city of Melbourne.

	Triage, patient monitoring, personnel monitoring, disease spread modeling and containment—real-
Healthcare	time health status and predictive
	information to assist practitioners in the field, or policy decisions in pandemic scenarios
	Remote personnel monitoring (health, location); resource management and distribution, response
Emergency services,	planning; sensors built into building
defense	infrastructure to guide first responders in emergencies or disaster scenarios
	Crowd flow monitoring for emergency management; efficient use of public and retail spaces;
Crowd monitoring	workflow in commercial environments

Traffic management Infrastructure monitoring	Intelligent transportation through real-time traffic information and path optimization Sensors built into infrastructure to monitor structural fatigue and other maintenance; accident monitoring for incident management and emergency response coordination			
Services				
Water	Water quality, leakage, usage, distribution, waste management Temperature, humidity control, activity monitoring for energy usage management, D heating,			
Building management	Ventilation and Air Conditioning (HVAC)			
Environment	Air pollution, noise monitoring, waterways, industry monitoring			

system, valid and relevant information on traffic conditions can be presented to travelers [41].

The prevalence of Bluetooth technology (BT) devices reflects the current IoT penetration in a number of digital products such as mo-bile phones, car hands-free sets, navigation systems, etc. BT devices emit signals with a unique Media Access Identification (MAC-ID) number that can be read by BT sensors within the coverage area. Readers placed at different locations can be used to identify the movement of the devices. Complemented by other data sources such as traffic signals, or bus GPS, research problems that can be addressed include vehicle travel time on motorways and arterial streets, dynamic (time dependent) O–D matrices on the network, identification of critical intersections, and accurate and reliable real time transport network state information [37]. There are many privacy concerns by such usages and digital forgetting is an emerg-ing domain of research in IoT where privacy is a concern [42].

Another important application in mobile IoT domain is efficient logistics management [37]. This includes monitoring the items being transported as well as efficient transportation planning. The monitoring of items is carried out more locally, say, within a truck replicating enterprize domain but transport planning is carried out using a large scale IoT network.

V. Cloud Centric Internet Of Things

The vision of IoT can be seen from two perspectives—'Internet' centric and 'Thing' centric. The Internet centric architecture will involve internet services being the main focus while data is contributed by the objects. In the object centric architecture [43], the smart objects take the center stage. In our work, we develop an Internet centric approach. A conceptual framework integrating the ubiquitous sensing devices and the applications is shown in Fig. 4. In order to realize the full potential of cloud computing as well as ubiquitous sensing, a combined framework with a cloud at the center seems to be most viable. This not only gives the flexibility of dividing associated costs in the most logical manner but is also highly scalable. Sensing service providers can join the network and offer their data using a storage cloud; analytic tool developers can provide their software tools; artificial intelligence experts can provide their data mining and machine learning tools useful in converting information to knowledge and finally computer graphics designers can offer a variety of visualization tools. Cloud computing can offer these services as Infrastructures, Platforms or Software where the full potential of human creativity can be tapped using them as services. This in some sense agrees with the ubicomp vision of Weiser as well as Rogers' human centric approach. The data generated, tools used and the visualization created disappears into the background, tapping the full potential of the Internet of Things in various application domains. As can be seen from Fig. 4, the Cloud integrates all ends of ubicomp by providing scalable storage, computation time and other tools to build new businesses. In this section, we describe the cloud platform using Manjrasoft Aneka and Microsoft Azure platforms to demonstrate how cloud integrates storage, computation and visualization paradigms. Furthermore, we introduce an important realm of interaction between clouds which is useful for combining public and private clouds using Aneka. This interaction is critical for application developers in order to bring sensed information, analytics algorithms and visualization under one single seamless framework.

However, developing IoT applications using low-level Cloud programming models and interfaces such as Thread and MapRe- 1652 J. Gubbi et al. / Future Generation Computer Systems 29 (2013) 1645–1660

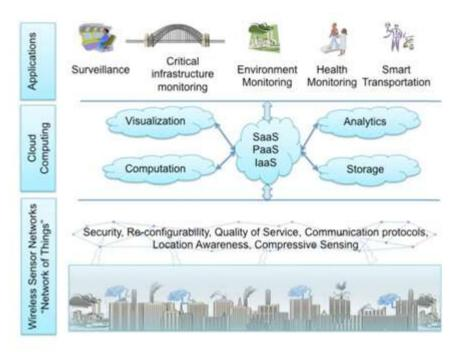


Fig. 4. Conceptual IoT framework with Cloud Computing at the center.

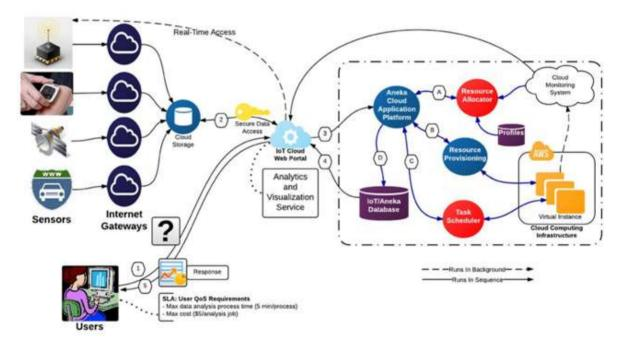


Fig. 5. A model of end-to-end interaction between various stakeholders in Cloud centric IoT framework.

duce models is complex. To overcome this, we need a IoT application specific framework for rapid creation of applications and their deployment on Cloud infrastructures. This is achieved by mapping the proposed framework to Cloud APIs offered by platforms such as Aneka. Therefore, the new IoT application specific framework should be able to provide support for (1) reading data streams ei-ther from senors directly or fetch the data from databases, (2) easy expression of data analysis logic as functions/operators that pro-cess data streams in a transparent and scalable manner on Cloud infrastructures, and (3) if any events of interest are detected, out-comes should be passed to output streams, which are connected to a visualization program. Using such a framework, the developer of IoT applications will able to harness the power of Cloud com-puting without knowing low-level details of creating reliable and scale applications. A model for the realization of such an environ-ment for IoT applications is shown in Fig. 5, thus reducing the time and cost involved in engineering IoT applications.

5.1. Aneka cloud computing platform

Aneka is a .NET-based application development Platform-as-a-Service (PaaS), which can utilize storage and compute resources of both public and private clouds [44]. It offers a runtime envi-ronment and a set of APIs that enable developers to build cus-

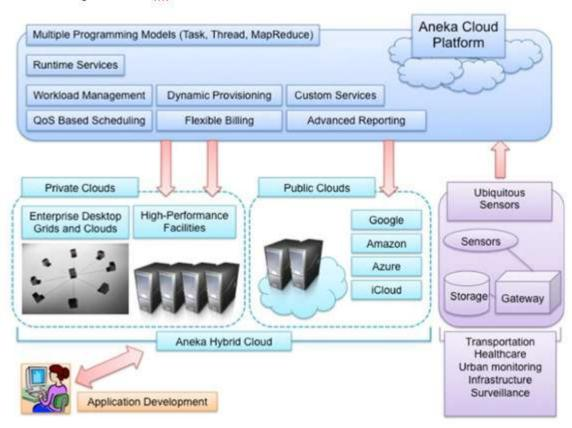


Fig. 6. Overview of Aneka within Internet of Things architecture.

tomized applications by using multiple programming models such as Task Programming, Thread Programming and MapReduce Pro-gramming. Aneka provides a number of services that allow users to control, auto-scale, reserve, monitor and bill users for the resources used by their applications. In the context of Smart Environment application, Aneka PaaS has another important characteristic of supporting the provisioning of resources on public clouds such as Microsoft Azure, Amazon EC2, and GoGrid, while also harnessing private cloud resources ranging from desktops and clusters, to vir-tual data centers. An overview of Aneka PaaS is shown in Fig. 6 [45]. For the application developer, the cloud service as well as ubiq-uitous sensor data is hidden and they are provided as services at a cost by the Aneka provisioning tool. Automatic management of clouds for hosting and delivering IoT services as SaaS (Software-as-a-Service) applications will be the integrating platform of the Future Internet. There is a need to create data and service sharing infrastructure which can be used for addressing several applica-tion scenarios. For example, anomaly detection in sensed data car-ried out at the Application layer is a service which can be shared between several applications. Existing/new applications deployed as a hosted service and accessed over the Internet are referred to as SaaS. To manage SaaS applications on a large scale, the Platform as a Service (PaaS) layer needs to coordinate the cloud (resource provisioning and application scheduling) without im-pacting the Quality of Service (QoS) requirements of any appli-cation. The autonomic management components are to be put in place to schedule and provision resources with a higher level of accuracy to support IoT applications. This coordination requires the PaaS layer to support autonomic management capabilities required to handle the scheduling of applications and resource provisioning such that the user QoS requirements are satisfied. The autonomic management components are thus put in place to schedule and provision resources with a higher level of accuracy to support IoT applications. The autonomic management system will tightly integrate the following services with the Aneka framework: Accounting, Monitoring and Profiling, Scheduling, and Dynamic Provisioning, Accounting, Monitoring, and Profiling will feed the sensors of the autonomic manager, while the managers' effectors will control Scheduling and Dynamic Provisioning. From a logical point of view the two components that will mostly take advantage of the

introduction of autonomic features in Aneka are the appli-cation scheduler and the Dynamic Resource Provisioning.

5.2. Application scheduler and Dynamic Resource Provisioning in Aneka for IoT applications

The Aneka scheduler is responsible for assigning each resource to a task in an application for execution based on user QoS parameters and the overall cost for the service provider. Depending on the computation and data requirements of each Sensor Application, it directs the dynamic resource provisioning component to instantiate or terminate a specified number of computing, storage, and net-work resources while maintaining a queue of tasks to be scheduled. This logic is embedded as multi-objective application scheduling algorithms. The scheduler is able to mange resource failures by re-allocating those tasks to other suitable Cloud resources.

The Dynamic Resource Provisioning component implements the logic for provisioning and managing virtualized resources in the private and public cloud computing environments based on the resource requirements as directed by the application scheduler. This is achieved by dynamically negotiating with the Cloud Infrastructure as a Service (IaaS) providers for the right kind of resource for a certain time and cost by taking into account the past execution history of applications and budget availability. This decision is made at runtime, when SaaS applications continuously send requests to the Aneka cloud platform [46].

Table 3 Microsoft Azure components.

Microsoft Azure	On demand compute services, storage services		
SQL Azure AppFabric Azure Marketplace	Supports Transact-SQL and support for the synchronization of relational data across SQL Azure and on-premises SQL server Interconnecting cloud and on-premise applications; Accessed through the HTTP REST API Online service for making transactions on apps and data		

VI. Iot Sensor Data Analytics Saas Using Aneka And Microsoft Azure

Microsoft Azure is a cloud platform, offered by Microsoft, in-cludes four components as summarized in Table 3 [44]. There are several advantages for integrating Azure and Aneka. Aneka can launch any number of instances on the Azure cloud to run their applications. Essentially, it provides the provisioning infrastruc-ture. Similarly, Aneka provides advanced PaaS features as shown in Fig. 6. It provides multiple programming models (Task, Thread, MapReduce), runtime execution services, workload management services, dynamic provisioning, QoS based scheduling and flexible billing.

As discussed earlier, to realize the ubicomp vision, tools and data need to be shared between application developers to create new apps. There are two major hurdles in such an implementation. Firstly, interaction between clouds becomes critical which is addressed by Aneka in the InterCloud model. Aneka support for the InterCloud model enables the creation of a hybrid Cloud computing environment that combines the resources of private and public Clouds. That is, whenever a private Cloud is unable to meet application QoS requirements, Aneka leases extra capability from a public Cloud to ensure that the application is able to execute within a specified deadline in a seamless manner [45]. Secondly, data analytics and artificial intelligence tools are computationally demanding, which requires huge resources. For data analytics and artificial intelligence tools, the Aneka task programming model provides the ability of expressing applications as a collection of independent tasks. Each task can perform different operations, or the same operation on different data, and can be executed in any order by the runtime environment. In order to demonstrate this, we have used a scenario where there are multiple analytics algorithms and multiple data sources. A schematic of the interaction between Aneka and Azure is given in Fig. 7, where Aneka Worker Containers are deployed as instances of Azure Worker Role [44]. The Aneka Master Container will be deployed in the on-premises private cloud, while Aneka Worker Containers will be run as instances of Microsoft Azure Worker Role. As shown in Fig. 7, there are two types of Microsoft Azure Worker Roles used. These are the Aneka Worker Role and Message Proxy Role. In this case, one instance of the Message Proxy Role and at least one instance of the Aneka Worker Role are deployed. The maximum number of instances of the Aneka Worker Role that can be launched is limited by the subscription offer of Microsoft Azure Service that a user selects. In this deployment scenario, when a user submits an application to the Aneka Master, the job units will be scheduled by the Aneka Master by leveraging on-premises Aneka Workers, if they exist, and Aneka Worker instances on Microsoft Azure simultaneously. When Aneka Workers finish the execution of Aneka work units, they will send the results back to Aneka Master, and then Aneka Master will send the result back to the user application.

There are many interoperability issues when scaling across multiple Clouds. Aneka overcomes this problem by providing a framework, which enables the creation of adaptors for different Cloud infrastructures, as there is currently no "interoperability" standard. These standards are currently under development by many forums and when such standards become real, a new adaptor for Aneka will be developed. This will ensure that the IoT applications making use of Aneka can seamlessly benefit from either private, public or hybrid Clouds.

Another important feature required for a seamless independent IoT working architecture is SaaS to be updated by the de-velopers dynamically. In this example, analytics tools (usually in the form of DLLs) have to be updated and used by several clients. Due to administrative privileges provided by Azure, this becomes a nontrivial task. Management Extensibility Framework (MEF) pro-vides a simple solution to the problem. The MEF is a composition layer for .NET that improves the flexibility, maintainability and testability of large applications. MEF can be used for third-party plugins, or it can bring the benefits of a loosely-coupled pluginlike architecture for regular applications. It is a library for creating lightweight, extensible applications. It allows application develop-ers to discover and use extensions with no configuration required. It also lets extension developers easily encapsulate code and avoid fragile hard dependencies. MEF not only allows extensions to be reused within applications, but across applications as well. MEF provides a standard way for the host application to expose itself and consume external extensions. Extensions, by their nature, can be reused amongst different applications. However, an extension could still be implemented in a way that is application specific. The extensions themselves can depend on one another and MEF will make sure they are wired together in the correct order. One of the key design goals of an IoT web application is that it would be extensible and MEF provides this solution. With MEF we can use different algorithms (as and when it becomes available) for IoT data analytics: e.g. drop an analytics assembly into a folder and it instantly becomes available to the application. The system context diagram of the developed data analytics is given in Fig. 8 [47].

VII. Open Challenges And Future Directions

The proposed Cloud centric vision comprises a flexible and open architecture that is user centric and enables different players to interact in the IoT framework. It allows interaction in a manner suitable for their own requirements, rather than the IoT being thrust upon them. In this way, the framework includes provisions to meet different requirements for data ownership, security, privacy, and sharing of information.

Some open challenges are discussed based on the IoT elements presented earlier. The challenges include IoT specific challenges such as privacy, participatory sensing, data analytics, GIS based visualization and Cloud computing apart from the standard WSN challenges including architecture, energy efficiency, security, protocols, and Quality of Service. The end goal is to have Plug n' Play smart objects which can be deployed in any environment with an interoperable backbone allowing them to blend with other smart objects around them. Standardization of frequency bands and protocols plays a pivotal role in accomplishing this goal. A roadmap of key developments in IoT research in the context of pervasive applications is shown in Fig. 9, which includes the technology drivers and key application outcomes expected in the next decade [8]. The section ends with a few international initiatives in the domain which could play a vital role in the success of this rapidly emerging technology.



Fig. 7. Schematic of Aneka/Azure Interaction for data analytics application.

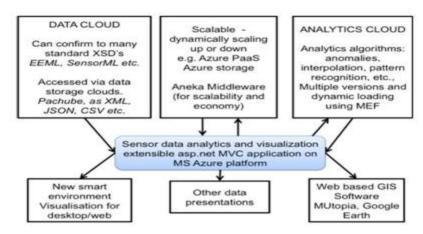


Fig. 8. System context diagram.

7.1. Architecture

Overall architecture followed at the initial stages of IoT re-search will have a severe bearing on the field itself and needs to be investigated. Most of the works relating to IoT architecture have been from the wireless sensor networks perspective [46]. European Union projects of SENSEI [48] and Internet of Things-Architecture (IoT-A) [49] have been addressing the challenges par-ticularly from the WSN perspective and have been very successful in defining the architecture for different applications. We are refer-ring architecture to overall IoT where the user is at the center and will enable the use of data and infrastructure to develop new applications. An architecture based on cloud computing at the center has been proposed in this paper. However, this may not be the best option for every application domain particularly for defense where human intelligence is relied upon. Although we see cloud centric architecture to be the best where cost based services are required, other architectures should be investigated for different application domains.

7.2. Energy efficient sensing

Efficient heterogeneous sensing of the urban environment needs to simultaneously meet competing demands of multiple sensing modalities. This has implications on network traffic, data storage, and energy utilization. Importantly, this encompasses both fixed and mobile sensing infrastructure [50] as well as continuous and random sampling. A generalized framework is required for data collection and modeling that effectively exploits spatial and temporal characteristics of the data, both in the sensing do-main as well as the associated transform domains. For example, urban noise mapping needs an uninterrupted collection of noise

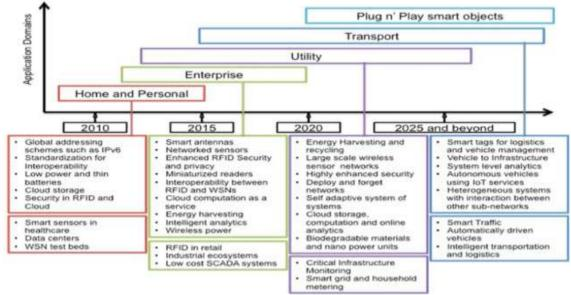


Fig. 9. Roadmap of key technological developments in the context of IoT application domains envisioned.

levels using battery powered nodes using fixed infrastructure and participatory sensing [50] as a key component for health and qual-ity of life services for its inhabitants.

Compressive sensing enables reduced signal measurements without impacting accurate reconstruction of the signal. A signal sparse in one basis may be recovered from a small number of pro-jections onto a second basis that is incoherent with the first [51]. The problem reduces to finding sparse solutions through smallest 11-norm coefficient vector that agrees with the measurements. In the ubiquitous sensing context, this has implications for data com-pression, network traffic and the distribution of sensors. Compres-sive wireless sensing (CWS) utilizes synchronous communication to reduce the transmission power of each sensor [52]; transmitting noisy projections of data samples to a central location for aggrega-tion.

7.3. Secure reprogrammable networks and privacy

Security will be a major concern wherever networks are de-ployed at large scale. There can be many ways the system could be attacked—disabling the network availability; pushing erroneous data into the network; accessing personal information; etc. The three physical components of IoT—RFID, WSN and cloud are vulnerable to such attacks. Security is critical to any network [53,54] and the first line of defense against data corruption is cryptogra-phy.

Of the three, RFID (particularly passive) seems to be the most vulnerable as it allows person tracking as well as the objects and no high level intelligence can be enabled on these devices [16]. These complex problems however have solutions that can be provided using cryptographic methods and deserve more research before they are widely accepted.

Against outsider attackers, encryption ensures data confiden-tiality, whereas message authentication codes ensure data in-tegrity and authenticity [55]. Encryption, however, does not protect against insider malicious attacks, to address which non-cryptographic means are needed, particularly in WSNs. Also, periodically, new sensor applications need to be installed, or existing ones need to be updated. This is done by remote wire-less reprogramming of all nodes in the network. Traditional network reprogramming consists solely of a data dissemination protocol that distributes code to all the nodes in the network with-out authentication, which is a security threat. A secure reprogram-ming protocol allows the nodes to authenticate every code update and prevent malicious installation. Most such protocols (e.g., [53]) are based on the benchmark protocol Deluge [54]. We need cryp-tographic add-ons to Deluge, which lays the foundation for more sophisticated algorithms to be developed.

Security in the cloud is another important area of research which will need more attention. Along with the presence of the data and tools, cloud also handles economics of IoT which will make it a bigger threat from attackers. Security and identity protection becomes critical in hybrid clouds where private as well as public clouds will be used by businesses [56].

Remembering forever in the context of IoT raises many privacy issues as the data collected can be used in positive (for advertise-ment services) and negative ways (for defamation). Digital forget-ting could emerge as one of the key areas of research to address the concerns and the development of an appropriate framework to protect personal data [42].

7.4. Quality of service

Heterogeneous networks are (by default) multi-service; provid-ing more than one distinct application or service. This implies not only multiple traffic types within the network, but also the ability of a single network to support all applications without QoS com-promise [57]. There are two application classes: throughput and delay tolerant elastic traffic of (e.g. monitoring weather parameters at low sampling rates), and the bandwidth and delay sensi-tive inelastic (real-time) traffic (e.g. noise or traffic monitoring), which can be further discriminated by data-related applications (e.g. high-vs.-low resolution videos) with different QoS requirements. Therefore, a controlled, optimal approach to serve differ-ent network traffics, each with its own application QoS needs is required [58]. It is not easy to provide QoS guarantees in wireless networks, as segments often constitute 'gaps' in resource guaran-tee due to resource allocation and management ability constraints in shared wireless media. Quality of Service in Cloud computing is another major research area which will require more and more at-tention as the data and tools become available on clouds. Dynamic scheduling and resource allocation algorithms based on particle swarm optimization are being developed. For high capacity appli-cations and as IoT grows, this could become a bottleneck.

7.5. New protocols

The protocols at the sensing end of IoT will play a key role in complete realization. They form the backbone for the data tunnel between sensors and the outer world. For the system to work efficiently, an energy efficient MAC protocol and appropriate routing protocol are critical. Several MAC protocols have been proposed for various domains with TDMA (collision free), CSMA (low traffic ef-ficiency) and FDMA

(collision free but requires additional circuitry in nodes) schemes available to the user [59]. None of them are ac-cepted as a standard and with more 'things' available this scenario is going to get more cluttered, which requires further research.

An individual sensor can drop out for a number of reasons, so the network must be self-adapting and allow for multi-path routing. Multi-hop routing protocols are used in mobile ad hoc networks and terrestrial WSNs [60]. They are mainly divided into three categories—data centric, location based and hierarchical, again based on different application domains. Energy is the main consideration for the existing routing protocols. In the case of IoT, it should be noted that a backbone will be available and the number of hops in the multi-hop scenario will be limited. In such a scenario, the existing routing protocols should suffice in practical implementation with minor modifications.

7.6. Participatory sensing

A number of projects have begun to address the development of people centric (or participatory) sensing platforms [50,61–63]. As noted earlier, people centric sensing offers the possibility of low cost sensing of the environment localized to the user. It can there-fore give the closest indication of environmental parameters ex-perienced by the user. It has been noted that environmental data collected by the user forms a social currency [64]. This results in more timely data being generated compared to the data available through a fixed infrastructure sensor network. Most importantly, it is the opportunity for the user to provide feedback on their ex-perience of a given environmental parameter that offers valuable information in the form of context associated with a given event.

The limitations of people centric sensing place a new signifi-cance on the reference data role provided by a fixed infrastruc-ture IoT as a backbone. The problem of missing samples is a fundamental limitation of people centric sensing. Relying on users volunteering data and on the inconsistent gathering of samples obtained across varying times and varying locations (based on a user's desired participation and given location or travel path), limits the ability to produce meaningful data for any applications and policy decisions. Only in addressing issues and implications of data own-ership, privacy and appropriate participation incentives, can such a platform achieve genuine end-user engagement. Further sensing modalities can be obtained through the addition of sensor modules attached to the phone for application specific sensing, such as air quality sensors [65] or biometric sensors. In such scenarios, smart phones become critical IoT nodes which are connected to the cloud on one end and several sensors at the other end.

7.7. Data mining

Extracting useful information from a complex sensing environ-ment at different spatial and temporal resolutions is a challenging research problem in artificial intelligence. Current state-of-the-art methods use shallow learning methods where pre-defined events and data anomalies are extracted using supervised and unsuper-vised learning [66]. The next level of learning involves inferring local activities by using temporal information of events extracted from shallow learning. The ultimate vision will be to detect com-plex events based on larger spatial and longer temporal scales based on the two levels before. The fundamental research problem that arises in complex sensing environments of this nature is how to simultaneously learn representations of events and activities at multiple levels of complexity (i.e., events, local activities and complex activities). An emerging focus in machine learning research has been the field of deep learning [67], which aims to learn mul-tiple layers of abstraction that can be used to interpret given data. Furthermore, the resource constraints in sensor networks create novel challenges for deep learning in terms of the need for adap-tive, distributed and incremental learning techniques.

7.8. GIS based visualization

As new display technologies emerge, creative visualization will be enabled. The evolution from CRT to Plasma, LCD, LED, and AMOLED displays has given rise to highly efficient data representation (using touch interface) with the user being able to navigate the data better than ever before. With emerging 3D displays, this area is certain to have more research and development opportunities. However, the data that comes out of ubiquitous computing is not always ready for direct consumption using visualization platforms and requires further processing. The scenario becomes very com-plex for heterogeneous spatio-temporal data [68]. New visualization schemes for the representation of heterogeneous sensors in a 3D landscape that varies temporally have to be developed [69]. An-other challenge of visualizing data collected within IoT is that they are georelated and are sparsely distributed. To cope with such a challenge, a framework based on Internet GIS is required.

7.9. Cloud computing

Integrated IoT and Cloud computing applications enabling the creation of smart environments such as Smart Cities need to be able to (a) combine services offered by multiple stakeholders and

(b) scale to support a large number of users in a reliable and decentralized manner. They need to be able operate in both wired and wireless network environments and deal with constraints such as access devices or data sources with limited power and unreliable connectivity. The Cloud application platforms need to be enhanced to support (a) the rapid creation of applications by providing domain specific programming tools and environments and (b) seamless execution of applications harnessing capabilities

of multiple dynamic and heterogeneous resources to meet quality of service requirements of diverse users.

The Cloud resource management and scheduling system should be able to dynamically prioritize requests and provision resources such that critical requests are served in real time. To deliver results in a reliable manner, the scheduler needs to be augmented with task duplication algorithms for failure management. Specifically, the Cloud application scheduling algorithms need to exhibit the following capability:

- 1. Multi-objective optimization: The scheduling algorithms should be able to deal with QoS parameters such as response time, cost of service usage, maximum number of resources available per unit price, and penalties for service degradation.
- 2. Task duplication based fault tolerance: Critical tasks of an application will be transparently replicated and executed on different resources so that if one resource fails to complete the task, the replicated version can be used. This logic is crucial in real-time tasks that need to be processed to deliver services in a timely manner.

7.10. International activities

Internet of Things activities are gathering momentum around the world, with numerous initiatives underway across industry, academia and various levels of government, as key stakeholders seek to map a way forward for the coordinated realization of this technological evolution. In Europe, substantial effort is underway to consolidate the cross-domain activities of research groups and organizations, spanning M2M, WSN and RFID into a unified IoT framework. Supported by the European Commission 7th Frame-work program (EU-FP7), this includes the Internet of Things Euro-pean Research Cluster (IERC). Encompassing a number of EU FP7 projects, its objectives are: to establish a cooperation platform and research vision for IoT activities in Europe and become a contact point for IoT research around the world. It includes projects such as CASAGRAS2, a consortium of international partners from Europe, the USA, China, Japan and Korea exploring issues surrounding RFID and its role in realizing the Internet of Things. Also, IERC includes the Internet of Things Architecture (IoT-A) project established to determine an architectural reference model for the interoperability of Internet-of-Things systems and key building blocks to achieve this. At the same time, the IoT Initiative (IoT-i) is a coordinated ac-tion established to support the development of the European IoT community. The IoT-i project brings together a consortium of part-ners to create a joint strategic and technical vision for the IoT in Eu-rope that encompasses the currently fragmented sectors of the IoT domain holistically. Simultaneously, the Smart Santander project is developing a city scale IoT testbed for research and service pro-vision deployed across the city of Santander, Spain, as well as sites located in the UK, Germany, Serbia and Australia.

At the same time large scale initiatives are underway in Japan, Korea, the USA and Australia, where industry, associated organi-zations and government departments are collaborating on vari-ous programs, advancing related capabilities towards an IoT. This includes smart city initiatives, smart grid programs incorporating smart metering technologies and roll-out of high speed broadband infrastructure. A continuing development of RFID related technolo-gies by industry and consortiums such as the Auto-ID lab (founded at MIT and now with satellite labs at leading universities in South Korea, China, Japan, United Kingdom, Australia and Switzerland) dedicated to creating the Internet of Things using RFID and Wire-less Sensor Networks are being pursued. Significantly, the need for consensus around IoT technical issues has seen the establishment of the Internet Protocol for Smart Objects (IPSO) Alliance, now with more than 60 member companies from leading technology, com-munications and energy companies, working with standards bod-ies, such as IETF, IEEE and ITU to specify new IP-based technologies and promote industry consensus for assembling the parts for the Internet of Things. Substantial IoT development activity is also un-derway in China, with its 12th Five Year Plan (2011–2015), specify-ing IoT investment and development to be focused on: smart grid; intelligent transportation; smart logistics; smart home; environ-ment and safety testing; industrial control and automation; health care; fine agriculture; finance and service; military defense. This is being aided by the establishment of an Internet of Things center in Shanghai (with a total investment over US \$100 million) to study technologies and industrial standards. An industry fund for the In-ternet of Things, and an Internet of Things Union 'Sensing China' has been founded in Wuxi, initiated by more than 60 telecom op-erators, institutes and companies who are the primary drivers of the industry.

VIII. Summary And Conclusions

The proliferation of devices with communicating-actuating capabilities is bringing closer the vision of an Internet of Things, where the sensing and actuation functions seamlessly blend into the background and new capabilities are made possible through access of rich new information sources. The evolution of the next generation mobile system will depend on the creativity of the users in designing new applications. IoT is an ideal emerging technology to influence this domain by providing new evolving data and the required computational resources for creating revolutionary apps.

Presented here is a user-centric cloud based model for ap-proaching this goal through the interaction of private and public clouds. In this manner, the needs of the end-user are brought to the fore. Allowing for the necessary flexibility to meet the diverse and sometimes competing needs of different sectors, we propose a framework enabled by a scalable cloud to provide the capacity to utilize the IoT. The framework allows networking, computation, storage and visualization themes separate thereby allowing inde-pendent growth in every sector but complementing each other in a shared environment. The standardization which is underway in each of these themes will not be adversely affected with Cloud at its center. In proposing the new framework associated challenges have been highlighted ranging from appropriate interpretation and visualization of the vast amounts of data, through to the privacy, security and data management issues that must underpin such a platform in order for it to be genuinely viable. The consolidation of international initiatives is quite clearly accelerating progress to-wards an IoT, providing an overarching view for the integration and functional elements that can deliver an operational IoT.

References

- [1] K. Ashton, That "Internet of Things" thing, RFiD Journal (2009).
- [2] H. Sundmaeker, P. Guillemin, P. Friess, S. Woelfflé, Vision and challenges for realising the Internet of Things, Cluster of European Research Projects on the Internet of Things—CERP IoT, 2010.
- [3] J. Buckley (Ed.), The Internet of Things: From RFID to the Next-Generation Pervasive Networked Systems, Auerbach Publications, New York, 2006.
- [4] M. Weiser, R. Gold, The origins of ubiquitous computing research at PARC in the late 1980s, IBM Systems Journal (1999).
- [5]. Y. Rogers, Moving on from Weiser's vision of calm computing: engaging ubicomp experiences, in: UbiComp 2006: Ubiquitous Computing, 2006.
- [6] R. Caceres, A. Friday, Ubicomp systems at 20: progress, opportunities, and challenges, IEEE Pervasive Computing 11 (2012) 14–21
- [7] I.F. Akyildiz, W. Su, Y. Sankarasubramaniam, E. Cayirci, Wireless sensor networks: a survey, Computer Networks 38 (2002) 393–422
- 8. L. Atzori, A. Iera, G. Morabito, The Internet of Things: a survey, Computer Networks 54 (2010) 2787–2805.
- [9] J. Belissent, Getting clever about smart cities: new opportunities require new business models, Forrester Research, 2010.
- [10] Gartner's hype cycle special report for 2011, Gartner Inc., 2012. http://www.gartner.com/technology/research/hype-cycles/.
- [11] Google Trends, Google (n.d.). http://www.google.com/trends.
- [12] R. Buyya, C.S. Yeo, S. Venugopal, J. Broberg, I. Brandic, Cloud computing and emerging IT platforms: vision, hype, and reality for delivering computing as the 5th utility, Future Generation Computer Systems 25 (2009) 599–616.
- [13] S. Tilak, N. Abu-Ghazaleh, W. Heinzelman, A taxonomy of wireless micro-sensor network models, ACM Mobile Computing and Communications Review 6 (2002) 28–36.
- [14] M. Tory, T. Moller, Rethinking visualization: a high-level taxonomy, in: IEEE Symposium on Information Visualization, 2004, INFOVIS 2004, 2004, pp. 151–158.
- [15] E. Welbourne, L. Battle, G. Cole, K. Gould, K. Rector, S. Raymer, et al., Building the Internet of Things using RFID The RFID ecosystem experience, IEEE Internet Computing 13 (2009) 48–55.
- [16] A. Juels, RFID security and privacy: a research survey, IEEE Journal on Selected Areas in Communications 24 (2006) 381–394.
- [17] A. Ghosh, S.K. Das, Coverage and connectivity issues in wireless sensor networks: a survey, Pervasive and Mobile Computing 4 (2008) 303–334.
- [18] Y. Sang, H. Shen, Y. Inoguchi, Y. Tan, N. Xiong, Secure Data Aggregation in Wireless Sensor Networks: A Survey, 2006, pp. 315–320.
- [19] M. Zorzi, A. Gluhak, S. Lange, A. Bassi, From today's Intranet of Things to a future Internet of Things: a wireless- and mobility-related view, IEEE Wireless Communications 17 (2010) 43–51.
- [20] N. Honle, U.P. Kappeler, D. Nicklas, T. Schwarz, M. Grossmann, Benefits of integrating meta data into a context model, 2005, pp. 25–29.
- [21] A. Gluhak, S. Krco, M. Nati, D. Pfisterer, N. Mitton, T. Razafindralambo, A survey on facilities for experimental Internet of Things research, IEEE Communications Magazine 49 (2011) 58–67.
- [22] L. Haiyan, C. Song, W. Dalei, N. Stergiou, S. Ka-Chun, A remote markerless human gait tracking for e-healthcare based on content-aware wireless multimedia communications, IEEE Wireless Communications 17 (2010) 44–50.
- [23] G. Nussbaum, People with disabilities: assistive homes and environments, in: Computers Helping People with Special Needs, 2006.
- [24] A. Alkar, U. Buhur, An Internet based wireless home automation system for multifunctional devices, IEEE Transactions on Consumer Electronics 51 (2005) 1169–1174.
- [25] M. Darianian, M.P. Michael, Smart home mobile RFID-based Internet-of-Things systems and services, in: 2008 International Conference on Advanced Computer Theory and Engineering, 2008, pp. 116–120.
- [26] H.S. Ning, Z.O. Wang, Future Internet of Things architecture: like mankind neural system or social organization framework? IEEE Communications Letters 15 (2011) 461–463.
- [27] L. Atzori, A. Iera, G. Morabito, SIoT: giving a social structure to the Internet of Things, IEEE Communications Letters 15 (2011) 1193–1195.

- X. Li, R.X. Lu, X.H. Liang, X.M. Shen, J.M. Chen, X.D. Lin, Smart community: an Internet of Things application, IEEE [28]. Communications Magazine 49 (2011) 68-75.
- [29]. C. Kidd, R. Orr, G. Abowd, C. Atkeson, I. Essa, B. MacIntyre, et al., The Aware Home: a living laboratory for ubiquitous computing research, in: Lecture Notes in Computer Science, 1999, pp. 191–198.

 S.R.L. Labs, Future Retail Center, SAP Research Living Labs (n.d.). http://www.sap.com/corporate-en/our-
- [30]. company/innovation/research/livinglabs/ futureretail/index.epx.
- [31]. J. Hernández-Muñoz, J. Vercher, L. Muñoz, J. Galache, M. Presser, L. Gómez, J. Pettersson, Smart cities at the forefront of the future Internet, in: J. Domingue, A. Galis, A. Gavras, T. Zahariadis, D. Lambert (Eds.), The Future Internet, Springer-Verlag, Berlin, Heidelberg, 2011, pp. 447-462.
- [32]. R.N. Murty, G. Mainland, I. Rose, A.R. Chowdhury, A. Gosain, J. Bers, et al., CitySense: an urban-scale wireless sensor network and testbed, 2008, pp. 583-588.
- System of monitoring and environmental surveillance, 2011. http://www.dimap.es/enviromental-agriculture-services.html. 1331.
- [34]. S. Bainbridge, C. Steinberg, M. Furnas, GBROOS—an ocean observing system for the Great Barrier Reef, in: International Coral Reef Symposium, 2010, pp. 529-533.
- [35]. R. Johnstone, D. Caputo, U. Cella, A. Gandelli, C. Alippi, F. Grimaccia, et al., Smart environmental measurement & analysis technologies (SEMAT): wireless sensor networks in the marine environment, Stockholm, 2008.
- M. Zhang, T. Yu, G.F. Zhai, Smart transport system based on "The Internet of Things", Applied Mechanics and Materials 48-49 [36].
- [37]. H. Lin, R. Zito, M. Taylor, A review of travel-time prediction in transport and logistics, Proceedings of the Eastern Asia Society for Transportation Studies 5 (2005) 1433-1448.
- 1381. M. Yun, B. Yuxin, Research on the architecture and key technology of Internet of Things (IoT) applied on smart grid, in: Advances in Energy Engineering, ICAEE, 2010, pp. 69-72.
- [39]. I.F. Akyildiz, T. Melodia, K.R. Chowdhury, A survey on wireless multimedia sensor networks, Computer Networks 51 (2007) 921-
- H. Jun-Wei, Y. Shouyi, L. Leibo, Z. Zhen, W. Shaojun, A crop monitoring system based on wireless sensor network, Procedia [40]. Environmental Sciences 11 (2011) 558-565.
- [41]. P. Kumar, S. Ranganath, W. Huang, K. Sengupta, Framework for real-time behavior interpretation from traffic video, IEEE Transactions on Intelligent Transportation Systems 6 (2005) 43–53.
- [42]. V. Mayer-Schönberger, Failing to forget the "Drunken Pirate", in: Delete: the Virtue of Forgetting in the Digital Age (New in Paper), first ed., Princeton University Press, 2011, pp. 3-15.
- T.S. Lopez, D.C. Ranasinghe, M. Harrison, D. McFarlane, Adding sense to the Internet of Things an architecture framework for [43]. smart objective systems, Pervasive Ubiquitous Computing 16 (2012) 291–308.
- Y. Wei, K. Sukumar, C. Vecchiola, D. Karunamoorthy, R. Buyya, Aneka cloud application platform and its integration with [44]. windows Azure, in: R. Ranjan, J. Chen, B. Benatallah, L. Wang (Eds.), Cloud Computing: Methodology, Systems, and Applications, first ed., CRC Press, Boca Raton, 2011, p. 30.
- C. Vecchiola, R.N. Calheiros, D. Karunamoorthy, R. Buyya, Deadline-driven provisioning of resources for scientific applications in [45]. hybrid clouds with Aneka, Future Generation Computer Systems (2012) 58-65.
- A.P. Castellani, N. Bui, P. Casari, M. Rossi, Z. Shelby, M. Zorzi, Architecture and protocols for the Internet of Things: a case study, 2010, pp. 678-683.
- [47]. J. Gubbi, K. Krishnakumar, R. Buyya, M. Palaniswami, A cloud computing framework for data analytics in smart city applications, Technical Report No. CLOUDS-TR-2012-2A, Cloud Computing and Distributed Systems Laboratory, The University of
- [48]. SENSEI, Integrated EU project—7th framework (n.d.), http://www.ict-sensei.org/index.php.
- European lighthouse integrated project—7th framework, Internet of Things—Architecture, 2012. http://www.iot-a.eu/.
- [50]. R.K. Rana, C.T. Chou, S.S. Kanhere, N. Bulusu, W. Hu, Ear-phone: an end-to-end participatory urban noise mapping system, in: ACM Request Permissions, 2010.
- [51]. D. Donoho, Compressed sensing, IEEE Transactions on Information Theory 52 (2006) 1289–1306.
- W. Bajwa, J. Haupt, A. Sayeed, R. Nowak, Compressive wireless sensing, in: ACM, 2006. [52].
- [53]. M. Navajo, I. Ballesteros, S. D'Elia, A. Sassen, M. Goyet, J. Santaella, et al., Draft report of the task force on interdisciplinary research activities applicable to the Future Internet, European Union Task Force Report, 2010.
- D. Tang, Event detection in sensor networks, School of Engineering and Applied Sciences, The George Washington University, [54]. 2009
- [55]. D.B. Neill, Fast Bayesian scan statistics for multivariate event detection and visualization, Statistics in Medicine 30 (2011) 455-469.
- [56]. L.M. Kaufman, Data security in the world of cloud computing, IEEE Security and Privacy Magazine 7 (2009) 61-64.
- E. Vera, L. Mancera, S.D. Babacan, R. Molina, A.K. Katsaggelos, Bayesian compressive sensing of wavelet coefficients using multiscale Laplacian priors, in: Statistical Signal Processing, 2009, SSP'09, IEEE/SP 15th Workshop on., 2009, pp. 229-232.
- [58]. H. El-Sayed, A. Mellouk, L. George, S. Zeadally, Quality of service models for heterogeneous networks: overview and challenges, Annals of Telecommuni-cations 63 (2008) 639-668.
- [59]. I. Demirkol, C. Ersoy, F. Alagoz, MAC protocols for wireless sensor networks: a survey, IEEE Communications Magazine 44 (2006) 115-121.
- [60].J. Al-Karaki, A. Kamal, Routing techniques in wireless sensor networks: a survey, IEEE Wireless Communications 11 (2004) 6–28.
- A.T. Campbell, S.B. Eisenman, N.D. Lane, E. Miluzzo, R.A. Peterson, People-centric urban sensing, ACM, 2006.
- [62]. E. Kanjo, NoiseSPY: a real-time mobile phone platform for urban noise monitoring and mapping, Mobile Networks and Applications 15 (2009) 562-574.
- [63]. S. Santini, B. Ostermaier, A. Vitaletti, First experiences using wireless sensor networks for noise pollution monitoring, ACM, Glasgow, Scotland, 2008.
- S. Kuznetsov, E. Paulos, Participatory sensing in public spaces: activating urbansurfaces with sensor probes, in: ACM Request [64] Permissions, 2010.
- R. Honicky, E.A. Brewer, E. Paulos, R. White, N-smarts: networked suite of mobile atmospheric real-time sensors, ACM, 2008, pp. [65].
- R.V. Kulkarni, A. Förster, G.K. Venayagamoorthy, Computational intelligence in wireless sensor networks: a survey, IEEE [66]. Communications Surveys & Tutorials 13 (2011) 68-96.